# UNITED STATES SECURITIES AND EXCHANGE COMMISSION

WASHINGTON, D.C. 20549

# **SCHEDULE 14A**

Proxy Statement Pursuant to Section 14(a) of the Securities Exchange Act of 1934 (Amendment No.

Filed by the Registrant ⊠							
Filed b	Filed by a Party other than the Registrant						
Check	the appropriate box:						
	Preliminary Proxy Statement						
	Confidential, for Use of the Commission Only (as permitted by Rule 14a-6(e)(2))						
$\boxtimes$	Definitive Proxy Statement						
	Definitive Additional Materials						
	Soliciting Material under Rule 14a-12						
	ESSENTIAL PROPERTIES REALTY TRUST, INC. (Name of Registrant as Specified in its Charter)						
	Not applicable. (Name of Person(s) Filing Proxy Statement, if other than the Registrant)						
Payme	ent of Filing Fee (Check the appropriate box):						
$\boxtimes$	No fee required.						
	Fee paid previously with preliminary materials.						
	Fee computed on table in exhibit required by Item 25(b) per Exchange Act Rules 14a-6(i)(1) and 0-11.						



April 2, 2024

Dear Fellow Stockholder:

You are cordially invited to attend the 2024 annual meeting of stockholders of Essential Properties Realty Trust, Inc. The meeting will be held on Monday, May 13, 2024, at 10:00 a.m., Eastern Time, in a virtual meeting format only. The Annual Meeting will be accessible solely by means of remote communication.

The attached proxy statement, with the accompanying notice of the meeting, describes the matters expected to be considered and voted upon at the meeting. We urge you to review these materials carefully and to take part in the affairs of our company by voting on the matters described in the proxy statement.

Your vote is important. To attend and participate in the meeting, you will need to register with the control number included on the notice or proxy card at <a href="https://www.proxydocs.com/EPRT">www.proxydocs.com/EPRT</a> prior to 5:00 p.m., Eastern Time, on Sunday, May 12, 2024. Although you may vote online during the virtual annual meeting, we encourage you to authorize a proxy to vote your shares via the internet, by telephone or by mail prior to the meeting, as outlined on your proxy card, to ensure that your shares are represented and voted. We look forward to your participation.

Sincerely,

Peter M. Mavoides

President and Chief Executive Officer

# ESSENTIAL PROPERTIES REALTY TRUST, INC.

902 Carnegie Center Boulevard, Suite 520 Princeton, New Jersey 08540 (609) 436-0619

# NOTICE OF 2024 ANNUAL MEETING OF STOCKHOLDERS To Be Held on May 13, 2024

NOTICE IS HEREBY GIVEN that the 2024 Annual Meeting of Stockholders (the "Annual Meeting") of Essential Properties Realty Trust, Inc., a Maryland corporation (the "Company"), will be held on Monday, May 13, 2024, at 10:00 a.m., Eastern Time, in a virtual meeting format only. To be admitted to the Annual Meeting and vote your shares, you must register at <a href="https://www.proxydocs.com/EPRT">www.proxydocs.com/EPRT</a> by Sunday, May 12, 2024, at 5:00 p.m., Eastern Time (the "Registration Deadline"), and provide the control number as described in the notice or proxy card, which can be accessed at <a href="https://www.proxydocs.com/EPRT">www.proxydocs.com/EPRT</a>. After completion of your registration by the Registration Deadline, further instructions, including a unique link to access the Annual Meeting and vote during the meeting, will be emailed to you.

At the Annual Meeting, holders of shares of our common stock, \$0.01 par value per share, will be asked to consider and vote upon the following proposals, all of which are discussed in greater detail in the accompanying Proxy Statement:

- (1) To elect seven (7) individuals to the Company's Board of Directors (the "Board"), each to serve until the 2025 Annual Meeting of Stockholders and until their respective successors are duly elected and qualify;
- (2) To approve, on an advisory basis, the compensation of the Company's named executive officers, as more particularly described in the Proxy Statement;
- (3) To ratify the appointment of Grant Thornton LLP as the Company's independent registered public accounting firm for the year ending December 31, 2024; and
- (4) To transact such other business as may properly come before the Annual Meeting or any postponement or adjournment thereof.

Only stockholders of record at the close of business on March 22, 2024, the record date for the Annual Meeting, will be entitled to notice of and to vote at the Annual Meeting and any postponement or adjournment thereof.

To make it easier for you to authorize a proxy to vote, internet and telephone proxy authorization are available. The instructions on the proxy card or voting instruction form describe how to use these convenient services.

BY ORDER OF THE BOARD OF DIRECTORS

Princeton, New Jersey April 2, 2024 Mark E. Patten

Executive Vice President, Chief Financial Officer, Treasurer and Secretary

Important Notice Regarding the Availability of Proxy Materials for the Annual Meeting to be Held on May 13, 2024. The Notice of Annual Meeting and Proxy Statement and our Annual Report on Form 10-K for the year ended December 31, 2023 (which constitutes our annual report to stockholders) are available at <a href="https://www.proxydocs.com/EPRT">www.proxydocs.com/EPRT</a>.

# ESSENTIAL PROPERTIES REALTY TRUST, INC.

# PROXY STATEMENT

# **Table of Contents**

2023 BUSINESS HIGHLIGHTS	Page 1
CORPORATE RESPONSIBILITY	2
Corporate Governance Practices	3
Environmental Sustainability Corporate Culture and Employees	6 8
Corporate Culture and Employees	o
<u>GOVERNANCE</u>	11
Proposal No. 1—Election of Directors	11
<u>Director Nominees</u>	11
<u>Vote Required</u>	11
Board Recommendation	12
Board Refreshment and Key Board Characteristics	12
Biographical Information Regarding the Board	12
Background and Experience of Directors	14
Board Leadership Structure	15
Board Executive Sessions  But the Control of the Co	15
Board of Directors Role in Risk Oversight	16
Meetings and Attendance	16
Board Committees  Comments Consumer as Children and Code of Conduct	16 19
Corporate Governance Guidelines and Code of Conduct Anti-Hedging, Anti-Pledging and Anti-Short Sale Policies	19
Family Relationships	19
Director Compensation	20
2023 Director Compensation Table	20
Director Independence	20
Certain Relationships and Related Party Transactions	21
EXECUTIVE COMPENSATION	22
Proposal No. 2—Advisory Vote to Approve the Compensation of our Named Executive Officers	22
Vote Required Board Recommendation	22 22
Executive Officers	22
Compensation Discussion and Analysis	23
Business Highlights	23
Consideration of Prior Say-on-Pay Results	26
Executive Compensation Program Highlights	28
Compensation Philosophy and Objectives	29
How We Determine Compensation	30
Elements of 2023 Compensation	33
Results of 2021 Performance-Based RSU Grants	43
401(k) Plan	44
Severance and Change in Control Arrangements	44
Perquisites and Other Personal Benefits	45
Other Compensation Policies	45

Communication Diely Assessment	Page
Compensation Risk Assessment  Executive and Record Starts Company him Remains a series and the series and the series and the series and the series are series are series and the series are series are series and the series are serie	45
Executive and Board Stock Ownership Requirements Compensation Committee Report	46 46
Compensation Committee Interlocks and Insider Participation	46 47
Compensation Tables	47
2023 Summary Compensation Table 2023 Grant of Plan-Based Awards	
	48
Outstanding Equity Awards at December 31, 2023 2023 Options Exercised and Stock Vested	49
Pension Benefits and Nonqualified Deferred Compensation	49
	50
Employment Agreements  Times of Commonstin Payable year Termination of Employment	50 51
Types of Compensation Payable upon Termination of Employment	
Potential Payments upon Termination Other Compensation Matters	51
Securities Authorized for Issuance Under Equity Compensation Plans	51 57
AUDIT MATTERS	58
Report of the Audit Committee	58
Proposal No. 3—Ratification of Appointment of Auditors	58
Accounting Fees and Services	58
Vote Required	59
Board Recommendation	59
Board Recommendation	39
BENEFICIAL OWNERSHIP OF COMMON STOCK BY CERTAIN BENEFICIAL OWNERS AND MANAGEMENT	60
ABOUT THE PROXY MATERIALS AND ANNUAL MEETING	62
OTHER MATTERS	67
Stockholder Communications with the Board	67
Stockholder Proposals for 2024 Annual Meeting	67
Annual Report	68
Reconciliation of Non-GAAP Financial Measures	A-1
Reconciliation of net income to AFFO	A-1
Reconciliation of general and administrative expenses to Cash G&A Expense	A-1
Reconciliation of net income to Annualized Adjusted EBITDAre	A-2
Reconciliation of total debt to net debt	A-2

# 2023 BUSINESS HIGHLIGHTS

We grew our net income, net income per share, AFFO<sup>(1)</sup> and AFFO per share significantly. We grew our net income in 2023 by \$56.7 million, or 42%, versus 2022, net income per share by \$0.26, or 26%, versus 2022; and we grew our nominal AFFO in 2023 by \$44.6 million, or 21%, versus 2022, and AFFO per share by \$0.12, or 8%, versus 2022.

We completed a record level of investments. In the fourth quarter of 2023, we completed \$314.9 million of gross investments, at a weighted average cash cap rate of 7.9%, the second highest level of quarterly investments in the Company's history. For the full year 2023, we completed \$1.0 billion of gross investments in 293 properties in 126 transactions at a weighted average cash cap rate of 7.6%, the highest level of annual gross investments in the Company's history.

We maintained a strong balance sheet with conservative leverage and significant liquidity. As of December 31, 2023, our net debt-to-annualized adjusted EBITDAre<sup>(1)</sup> was 4.4x, and 100% of our debt was unsecured. As of December 31, 2023, our liquidity totaled \$779.6 million, including \$49.0 million in cash (including restricted cash available for future investment), \$130.6 million available upon settlement of our outstanding forward equity contracts and \$600.0 million available on our unsecured revolving credit facility.

We successfully accessed the debt and equity capital markets. We raised \$639.2 million in gross proceeds through two follow-on common equity offerings and our "at the market" common equity distribution program ("ATM Program"). In February 2023 and September 2023, we completed underwritten follow-on primary offerings, selling 8,855,000 and 12,006,000 shares of our common stock, respectively, on a forward basis for gross proceeds of \$217.8 million and \$276.1 million, respectively. During 2023, we also sold 5,931,654 shares of common stock under our ATM Program, generating \$145.2 million in gross proceeds. In August 2023, we completed a \$450.0 million term loan maturing in February 2029.

We continued to grow, strengthen and diversify our portfolio. As of December 31, 2023, our total gross investment in real estate was \$4.9 billion, representing 1,873 properties (including 136 properties that secure loans receivable) operated

by 374 tenants, as compared to \$4.1 billion, representing 1,653 properties (including 153 properties that secure loans receivable) operated by 350 tenants, as of December 31, 2022. Our top ten tenants accounted for less than 19% of our annualized base rent, with our largest tenant accounting for just 3.8%, as compared to 18.0% and 3.4% as of December 31, 2022. As of December 31, 2023, our weighted average lease term was 14.0 years, our weighted average rent coverage ratio was 3.8x and our portfolio was 99.8% leased.

We increased our dividend. Our annualized dividend for the three months ended December 31, 2023 of \$1.14 per share of common stock represents an increase of \$0.04 per share, or approximately 3.6%, over our annualized dividend for the three months ended December 31, 2022.

We advanced our ESG strategy, including our ability to address sustainability measures. Our ESG accomplishments during 2023 include the following:

<u>Corporate Responsibility Report:</u> We issued our inaugural Corporate Responsibility Report in March 2023.

Environmental: Approximately 99% of the properties we acquired in 2023 were leased under our updated standard lease form (our "*Green Lease*"), providing us with the contractual right to implement energy efficient upgrades at those properties.

<u>Social</u>: As part of our compensation program, all employees participate in our equity incentive plan. Accordingly, 100% of our employees are stockholders in the Company, promoting alignment of interests with all of our stockholders.

Governance: Our Board, Audit Committee, Nominating and Corporate Governance Committee and Compensation Committee met with management at least quarterly and held executive sessions independent of management. Additionally, we adopted or amended key governance policies in 2023.

<u>Cybersecurity</u>: Our Board, its committees and management are actively involved in our overall enterprise risk management program, including assessing, identifying and managing material risks from cybersecurity threats.

(1) Non-GAAP financial measure. See Annex A for a reconciliation of non-GAAP financial measures to the most directly comparable financial measures calculated in accordance with GAAP.

#### CORPORATE RESPONSIBILITY

At Essential Properties Realty Trust, Inc., we believe that responsible and effective corporate governance, a positive corporate culture, good corporate citizenship, and the promotion of sustainability initiatives are critical to our ability to create long-term stockholder value. We are committed to conducting our business in accordance with the highest ethical standards. We take our responsibilities to all of our stakeholders, including our stockholders, creditors, employees, tenants, and business relationships, very seriously. We are dedicated to being trusted stewards of capital and also providing our employees with a rewarding and dynamic work environment.

Overall, our commitment to Environmental, Social and Governance ("ESG") initiatives and our strategy for pursuing the goals we've established to demonstrate that commitment are based on the following key tenets:

- Accountability and Transparency. Our Board and our management team are committed to strong corporate governance. As stewards of
  our stockholders' capital, we are committed to accountability and transparency regarding our ESG efforts;
- Reducing our Carbon Footprint. Implement sustainability upgrades at our corporate headquarters and our income properties to reduce our carbon footprint;
- Expanding our Relationships with our Tenants through Sustainability. Implement sustainability upgrades at our properties to positively impact our tenants' operations and prospects for success and reduce our carbon footprint; and
- Our People are EPRT. Our diversity is our strength, creating an inclusive work environment is our culture, and our employees are all owners in our Company, thus our employees are aligned with our fellow stockholders.

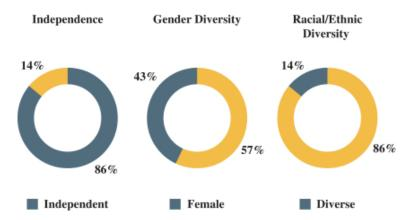
#### Our ESG goals include the following:

- Oversight. Maintain strong oversight and visibility over our ESG strategy and initiatives led by our independent and experienced Board, and specifically our Nominating and Corporate Governance Committee as well as our Audit Committee;
- Reporting. Publish an annual Corporate Responsibility Report, aligned with the guidance from the Sustainability Accounting Standards Board and The Financial Stability Board Task Force on Climate-related Financial Disclosure indices;
- Measurement. Continue to report on the carbon footprint of our portfolio, including our de minimis Scope 1 and Scope 2 emissions;
- Structure. Continue to enhance our robust cybersecurity program including using third-party experts to manage our IT infrastructure and conduct vulnerability testing;
- **Engagement.** Engage with our tenants to increase our understanding of their sustainability initiatives, expand our tenant engagement and understand how we can continue to contribute to our tenants' operational effectiveness;
- Implementation. Implement energy efficiency upgrades throughout our income property portfolio;
- Equity. Continue to invest in our employees through our benefit programs and incentive structures while maintaining our alignment with our stockholders;
- Diversity. Continue to ensure that diversity is at the forefront of our hiring practices and maintained as a key input to our operations; and
- Inclusion. Maintain our annual employee survey process to promote consistent engagement with our team and our understanding of our
  work environment and opportunities for improvement.

# **Corporate Governance Practices**

Our approach to ESG begins with strong corporate governance. We believe that the structure of our Board, its policies and practices and its oversight role are the overarching indicators of our commitment to accountability regarding ESG. We are committed to managing our Company for the benefit of all of our stakeholders and achieving long-term stockholder value. Maintaining effective corporate governance is a critical component of our Company.

Importantly, we have a Board that is diverse and independent, notably including, but not limited to, these key attributes:



- Independence: Over 85% (all but one director) of our Board is comprised of independent directors.
- Tenure: We value board refreshment, and as of December 31, 2023 the average tenure of our Board members is 5 years.
- **Diversity:** We demonstrably value gender and racial/ethnic diversity on our Board; over 40% of our Board is female and 14% (one director) represent an ethnic minority.

We value diversity, not simply gender or minority representation, but experience and professional qualifications. Our Board leads by example in our ESG efforts.

The following are additional elements of our corporate governance that are key considerations underlying our commitment to ESG:

- We Have an Independent Non-Executive Board Chair. We separate the roles of Chair and Chief Executive Officer and have an independent non-executive Chair of the Board.
- Our Board Committees Are Fully Independent. Each member of our Audit, Compensation, Nominating and Corporate Governance and Investment Committees is an independent director.
- Our Independent Directors Meet Without Management. Our independent directors hold regular executive sessions without management present.
- We Do Not Have a Staggered Board. We hold annual elections for all our directors and we may not classify our Board without stockholder approval.
- We Have an Active and Engaged Nominating and Corporate Governance Committee. Our Nominating and Corporate Governance Committee plays an active role in managing our corporate governance and our risk management function, including environmental and sustainability initiatives, and developing, adopting and monitoring our corporate policies, processes and procedures in

compliance with applicable rules and regulations of the Securities and Exchange Commission ("SEC") and the New York Stock Exchange ("NYSE").

- We Assess Board Performance. We conduct annual assessments of our Board and each of our Board committees.
- Whistleblower Protection. We have implemented and updated our "whistleblower" policy that allows directors, officers and employees to file reports on a confidential and anonymous basis regarding issues of impropriety, violations of law, violations of corporate or other policies, or unethical business practices.
- Our Stockholders Have the Authority to Amend our Bylaws. In November of 2020, we adopted amended and restated bylaws that permit stockholders, by the affirmative vote of a majority of the votes entitled to be cast on the matter, to amend our bylaws, which power was previously vested exclusively in our Board.

Ethical Business Practices. Our Board has adopted and periodically reviews and amends, as it deems necessary, Corporate Governance Guidelines and a Code of Business Conduct and Ethics (which are available on our website) that applies to all of our directors, officers and employees. In addition, we have adopted other business and workplace policies that apply to all of our directors, officers, employees, vendors and service providers that seek to create a culture that values high ethical standards, including integrity, honesty, transparency and compliance with applicable laws, rules and regulations. In addition, the following policies, all of which are available on our website, also reflect our commitment to ethical business practices:

- Whistleblower Policy;
- Insider Trading Policy;
- Human Rights Policy;
- Executive Compensation Clawback Policy; and
- Vendor Code of Conduct.

Transparency in our Reporting and Disclosures. We are committed to being a leader in providing detailed public disclosure about our business, promoting transparency and accountability. Our commitment to robust and transparent disclosures includes, but is not limited to, our filings with the SEC, our quarterly earnings releases and the associated supplemental information reporting packages, our corporate responsibility report and our investor presentations. In 2023, we were awarded with the Silver level Communications and Reporting Excellence award (the "CARE Award") for small cap REITs from the National Association for Real Estate Investment Trusts ("NAREIT"). NAREIT's CARE Award, which evaluates a company's online presence, filings with the SEC and investor relations activities, recognizes publicly traded REITs that interact most effectively with their investors online, in writing and orally, as well as that provide their investors with the most comprehensive, clearly articulated and useful information in the most efficient manner.

*Investor Engagement.* We value investor input and are committed to maintaining an active dialogue with our investors through extensive outreach. During 2023, we held over 170 virtual or face-to-face meetings with investors in connection with or in addition to attending 13 industry/REIT conferences.

Stockholder Outreach. After our 2023 Annual Meeting of Stockholders, the Compensation Committee initiated a stockholder outreach exercise (the "Outreach Exercise"), and offered to engage with stockholders holding 62% of the Company's outstanding shares as of December 31, 2023 regarding our executive compensation programs and practices. Through this exercise, the Compensation Committee ultimately engaged with and received feedback from stockholders who held 50% of our outstanding shares as of December 31, 2023. In response to investor feedback, the Company has, among other things, eliminated any subjective determinations from the performance-based component of the long-term equity incentive compensation awarded

in 2024, and firmly committed to not make any special or one-time awards to the Company's executive officers absent extraordinary circumstances. See "Executive Compensation-Stockholder Outreach" below.

**Stock Ownership Guidelines.** We have adopted a stock ownership policy applicable to our executive officers and independent directors under which each individual is expected to maintain beneficial ownership of shares of our common stock (including securities convertible into or exercisable or exchangeable for common stock) with a value equal to a specified multiple of their annual base cash compensation.

No Hedging or Pledging. We have policies that prohibit our directors, officers and employees from hedging their investment in our stock, and prohibit our directors and executive officers from pledging or otherwise encumbering their investment in our securities as collateral for indebtedness.

**Opted out of MUTA.** We have opted out of certain provisions of the Maryland General Corporation Law that may make it more difficult for or prevent a change in control. We have opted out of the control share acquisition and the business combination statutes in the Maryland General Corporation Law, and we may not opt back into these without stockholder approval. In addition, we are prohibited from adopting certain takeover protections, including classifying the Board, without first obtaining stockholder approval.

**No "Poison Pill."** We do not maintain a stockholder rights plan (commonly referred to as a "poison pill"). We will not adopt one in the future without (a) the approval of our stockholders or (b) seeking ratification from our stockholders within 12 months after adoption of the plan if the Board determines, in the exercise of its duties under applicable law, that it is in the Company's best interest to adopt a rights plan without the delay of seeking prior stockholder approval.

**Risk Management Oversight.** One of the key responsibilities of our Board is informed oversight of our risk management process. Our Board administers this oversight function directly, with support from its four standing committees, the Audit Committee, the Compensation Committee, the Nominating and Corporate Governance Committee and the Investment Committee, each of which is comprised solely of non-employee, independent directors and addresses risks specific to its respective areas of oversight.

Audit Committee. The principal functions of our Audit Committee include oversight relating to:

- The integrity of our financial statements;
- Our compliance with legal and regulatory requirements;
- The evaluation of the qualifications and independence of our independent registered public accounting firm;
- The performance of our internal audit function; and
- The compliance of our reporting with regard to ESG matters.

The Audit Committee is also responsible for engaging, evaluating, compensating and overseeing an independent registered public accounting firm charged with auditing our financial statements, reviewing the independence of the independent registered public accounting firm, considering the range of audit and non-audit fees and reviewing the adequacy of our internal controls over financial reporting.

Compensation Committee. The principal functions of our Compensation Committee include:

Assisting the independent directors in discharging the Board's responsibilities relating to compensation of the Company's executive
officers and directors and approving individual executive officer compensation intended to attract, retain and appropriately reward
employees in order to motivate their performance in the achievement of the Company's business objectives and align their interests with
the long-term interests of the Company's stockholders; and

Reviewing and recommending to the Board compensation plans, policies and programs.

Nominating and Corporate Governance Committee. The principal functions of our Nominating and Corporate Governance Committee include:

- Identifying, evaluating and recommending individuals qualified to become members of the Board;
- Selecting, or recommending that the Board select, the director nominees to stand for election at each annual meeting of stockholders or to fill vacancies on the Board;
- Developing and recommending to the Board a set of corporate governance guidelines applicable to the Company;
- Direct oversight of the Company's ESG strategy and implementation of initiatives, including but not limited to, the Company's commitment to environmental stewardship and sustainability, corporate social responsibility and effective corporate governance;
- Evaluate the development of the Company's general strategy, initiatives and policies with respect to managing material cyber risks, periodically review and monitor material cyber risk, and consider current and emerging issues, regulatory actions or other events associated with cyber risk that may affect the business, operations, performance or reputation of the Company; and
- Overseeing the annual performance evaluation of the Board and its committees and management.

In addition, the Nominating and Corporate Governance Committee monitors our overall risk management process at an enterprise level, and periodically evaluates various risks and the processes in place to monitor and mitigate such risks, including portfolio risks, operational risks, balance sheet risks and human capital risks. As a part of its oversight function, the Nominating and Corporate Governance Committee also reviews quarterly management reports addressing various matters including ESG and governance matters, and our progress in achieving related objectives.

*Investment Committee.* The principal functions of our Investment Committee include evaluating and approving investments which exceed management's delegated discretionary authorities based on, among other things, the total dollar value of the transaction and other investment attributes.

Succession Planning. The Board recognizes that one of its most important responsibilities is to ensure excellence and continuity in the Company's senior leadership by overseeing the development of executive talent and planning for the effective succession of the Company's Chief Executive Officer and the other members of the Company's senior leadership team. This responsibility is reflected in the Company's Corporate Governance Guidelines, which specify that the Board shall approve and maintain a succession plan for the senior executive officers. Additionally, the Board (1) develops criteria for the selection and performance review of senior executive officer positions that reflect the Company's business strategy; (2) routinely reviews and discusses succession planning and (3) identifies potential successors for senior executive officer positions. The Board also maintains an emergency succession plan that is reviewed periodically.

In furtherance of the foregoing, the Board receives periodic reports from the Chief Executive Officer on the Company's senior leadership team, including their professional experience, qualifications and tenure with the Company. Succession planning is also regularly discussed in executive sessions of the Board of Directors. The Company's directors become familiar with internal potential successors for key leadership positions through various means, including interaction at Board and committee meetings and less formal interactions throughout the course of the year.

# **Environmental Sustainability**

We recognize that our commercial real estate assets can substantially impact the environment and the health and safety of building occupants. We believe that being aware of and addressing these issues are important

aspects of maintaining a successful and sustainable business. Our commitment to environmental stewardship starts at our corporate headquarters in Princeton, New Jersey, and extends to our portfolio of income-producing properties, our investment and leasing practices, and to our tenants. We are committed to expanding and enhancing our efforts to incorporate sustainability initiatives in our corporate governance and applicable business processes, including underwriting our investments, asset management activities, and disclosure and reporting practices.

Our position on sustainability is that reducing our carbon footprint and, where possible, that of our tenants is a strategic imperative, not simply because we believe it's the right thing to do, but because we believe it is consistent with our core business objective of maximizing stockholder value and it also provides opportunities for us to help our tenants produce operating efficiencies and customer attraction opportunities. We are committed to environmental stewardship and operating our business in a sustainable manner. Accordingly, our investment, leasing and asset management practices are informed by our commitment to operate in a sustainable manner that we believe will support long-term value.

We are focused on advancing and continuing to develop our sustainability agenda.

Our Properties. As a net-lease REIT, we do not control the day-to-day operations and activities at our properties that are leased to tenants. Generally, our tenants have exclusive control over, and the ability to institute energy conservation and environmental management programs at, our properties. While we are not able to mandate the sustainability practices of our tenants, our leases generally require our tenants to fully comply with all applicable environmental laws, rules and regulations, and our asset management department actively monitors our properties in an effort to ensure that tenants are meeting their obligations with respect to environmental matters. Prior to acquiring a property, we obtain a Phase I environmental site assessment to seek to identify any environmental issues and structure the related lease accordingly.

Our Green Lease. The properties in our portfolio are generally leased to our tenants under long-term triple net leases, which give our tenants exclusive control over and the ability to institute energy conservation and environmental management programs at our properties. In December 2021, we modified our standard lease form, which we use in our sale-leaseback transactions, to provide us with the contractual right to make sustainability improvements to our properties and to require our tenants to periodically provide us, at least annually, with information regarding their resource consumption, such as electricity and water usage. We believe that being aware of and, to the extent that we are able, addressing environmental issues are important aspects of maintaining a business that is successful and sustainable over the long-term. Accordingly, we believe that supporting our tenants' efforts to implement sustainability initiatives enhances their operations and prospects for success and therefore our own. During the year ended December 31, 2023, approximately 99% of our 293 new property investments were leased subject to our Green Lease.

Sustainability Partnership. In September 2022, we entered into an arrangement (the "Essential Sustainability Partnership") with Budderfly, Inc. ("Budderfly"), a growing Energy-Efficiency-as-a-Service provider in the United States. Our Essential Sustainability Partnership intends to deploy significant energy infrastructure improvements designed to improve the energy efficiency at our buildings and to deliver operating savings to our tenants through a guaranteed monthly utility usage reduction. Through the Essential Sustainability Partnership, we invest capital in energy-efficient technologies and equipment upgrades that Budderfly installs and manages at no cost to our tenants. A 6% energy cost savings per month is passed through to the tenant. The sustainability upgrades may include, but are not limited to: the installation of LED lighting and lighting controls, higher efficiency HVAC units along with HVAC controls and monitoring, refrigeration controls and monitoring, solar solutions, and net metering and controls through Budderfly's Facility Smart Grid System. As part of the Essential Sustainability Partnership, for each agreement our tenants enter into with Budderfly and for which we invest the capital for the energy efficiency upgrades, Budderfly will identify, apply for and seek to obtain payments, grants, credits or similar financial incentives related to the upgrades, which will contribute to the

return we achieve on our investment. During 2023, the Company and Budderfly entered into their first agreement with a tenant in the health and fitness industry, and energy efficient lighting solutions were installed during the year, with upgrades to the HVAC system and installation of monitoring equipment currently underway.

Our Headquarters. In addition to assisting our tenants with their sustainability initiatives, we recognize that our Company has a direct carbon footprint at space occupied by us that we are committed to reducing. We emphasize sustainability at our corporate headquarters, lease space in a building that is certified under the EPA's Energy Star certification program and implement sustainability measures that seek to reduce our environmental impact and carbon footprint, such as:

- Using energy efficient lighting and automated lighting control systems;
- Minimizing HVAC and heating run times;
- Maintaining an active single-stream recycling program for paper, plastic and cans;
- Purchasing Energy Star certified computers, monitors and printers;
- Using Energy Star power management settings on our computers and monitors;
- Disposing all ink cartridges utilizing the manufacturer's recycling program; and
- Providing water dispensing machines and eliminating the use of plastic and styrofoam cups and plastic water bottles.

# **Corporate Culture and Employees**

We seek to provide a dynamic and rewarding work environment that promotes the retention and career development of our employees and is a differentiating factor in our ability to attract new talent. We strive to offer our employees attractive and equitable compensation, regular opportunities to participate in professional development activities, outlets for civic engagement, and reasonable flexibility to allow a healthy work-life balance. Our employees further our commitment to social responsibility through their efforts to become involved in outside organizations that promote education, environmental and social well-being.

We are committed to maximizing value for our stockholders and believe it's essential for all of our employees to be aligned in that commitment. For that reason, all of our employees participate annually in our equity incentive program. All of our employees are, or will have the opportunity to become, stockholders in EPRT.

We have built a diverse and inclusive culture that encourages, supports and celebrates our employees' diverse voices and experiences. We believe a diverse employee base enhances our execution as a company, encourages innovative thinking, and increases alignment with our tenants and the community around us. The following charts highlight our workforce diversity as of December 31, 2023:



### Racial/Ethnic Diversity - Total Company

### Racial/Ethnic Diversity - Management



Diversity, equity and inclusion are key to executing our business plan and generating differentiated results. Women comprise 40% of our employees and hold approximately 50% of our management positions, providing significant leadership at our company, and minorities comprise approximately 25% of our employees and 14% of our management team.

We value equal opportunity in the workplace and fair employment practices. We have a talented and diverse group of employees, and we are committed to maintaining an inclusive and rewarding work environment. Among the programs and benefits that we offer employees are:

- Competitive market-based compensation;
- We cover nearly 100% of the cost of health benefits for each employee as part of providing comprehensive medical, dental and vision insurance for all employees and their families;
- A 401(k) plan with a matching contribution of 100% up to 6% of amounts deferred;
- We utilize a "personal time off" (or PTO) program for our employees, which allows for, at a minimum, four weeks of paid time off per year per employee;
- Access to a free onsite gym;
- Continuing education reimbursement;
- Paid internship program; and
- Ten paid company holidays.

Our commitment to maintaining a positive work environment extends beyond offering attractive compensation and opportunities for professional development. We actively promote a dynamic and inclusive work environment by:

- Employee Engagement. We hold weekly all-hands staff meetings at our corporate headquarters, where developments in, and objectives of, our business are broadly communicated. After each quarter, we hold a company-wide meeting, where we summarize overall corporate achievements and acknowledge significant employee contributions. At our weekly and quarterly meetings, all employees are encouraged to provide input into the development of our business and voice any suggestions or concerns that they may have.
- *Team Building*. We believe that fostering a collegial work environment is an important element of driving long-term success. Accordingly, we strive to develop a supportive work environment through various events, such as Company-sponsored sports teams, an annual summer outing and a holiday celebration near year end, which are designed to foster an increasing level of collegiality among our employees and develop a shared sense of mission.

- Civic Engagement. We are committed to improving the community around us, and we believe that giving back is an important part of being a responsible corporate citizen. We actively support many organizations in the greater Princeton, New Jersey area surrounding our corporate headquarters, and we encourage our employees to volunteer with organizations that are meaningful to them. We have been proud to support organizations such as:
  - The Capital Area YMCA;
  - The Victor Green Foundation (an organization that provides opportunity for underserved youth, by focusing on teaching and encouraging the value of continuing education, physical fitness and wellness and a positive character);
  - · Better Beginnings Child Development Center (an organization that provides affordable childcare for working parents); and
  - Alex's Lemonade Stand Foundation (an organization that seeks to cure childhood cancer and support families with children battling cancer).
  - A Woman's Place (a community-based social change organization that is committed to the empowerment of women and to ending
    domestic violence for all).

#### **GOVERNANCE**

#### Proposal No. 1—Election of Directors

The number of directors that serve on the Board is currently set at seven and may be fixed from time to time by the Board in the manner provided in the Company's bylaws, except that the total number of directors may never be fewer than one or, unless our Bylaws are amended, more than fifteen (15). In accordance with the Company's bylaws and Maryland law, directors are elected to serve until the next annual meeting of stockholders and until their successors are duly elected and qualify or until their earlier removal, resignation or death. Mr. Estes, an independent member of our Board, serves as its non-executive Chair. Our Board has the following four standing committees, each of which is comprised entirely of independent directors: Audit Committee, Compensation Committee, Nominating and Corporate Governance Committee and Investment Committee.

#### **Director Nominees**

<u>Name</u>	Age	Positions Held with the Company	Director of the Company Since	Committee Memberships <sup>(1)</sup>	Other Public Company Boards
Joyce DeLucca	59	Director, Compensation Committee Chair	2018	C, I	0
Scott A. Estes	53	Director, Board Chair	2018	A, C	2
Peter M. Mavoides	57	President, Chief Executive Officer, Director	2018		0
Lawrence J. Minich	76	Director	2020	A, NCG, I	0
Heather L. Neary	48	Director	2020	NCG, C	0
Stephen D. Sautel	55	Director, Nominating and Corporate Governance Committee Chair	2018	NCG	0
Janaki Sivanesan	52	Director, Audit Committee Chair	2020	A, NCG, I	1

<sup>(1)</sup> A = Audit Committee; C = Compensation Committee; NCG = Nominating and Corporate Governance Committee; I = Investment Committee

Each of the seven director nominees listed above currently serves as a director of the Company, and their biographies can be found below under "—Biographical Information Regarding the Board." Each director was elected to our Board by our stockholders at our 2023 Annual Meeting of Stockholders. Each of the seven director nominees was recommended by the Nominating and Corporate Governance Committee and nominated by the Board to stand for election at the Annual Meeting.

In selecting director nominees, the Board seeks to monitor the mix of experience, qualifications, attributes and skills of its members in order to ensure that the Board, as a whole, has the necessary tools to perform its oversight function effectively in light of the Company's business and structure. For more information about the qualifications and skills of each of the director nominees, see "—Background and Experience of Directors."

# **Vote Required**

The affirmative vote of a plurality of all the votes cast at the Annual Meeting in the election of directors is required for the election of a nominee as a director. This means the seven nominees receiving the greatest number of votes will be elected. Stockholders of the Company are not permitted to cumulate their votes for the election of directors. Unless contrary instructions are given, shares represented by duly authorized proxies solicited by the Board will be voted FOR the election of each of the nominees named above. If any person named

as a nominee should be unable or unwilling to stand for election at the time of the Annual Meeting, proxies will be voted for a replacement nominee designated by the Board or, in the event no such designation is made, proxies will be voted for a lesser number of nominees. At this time, the Board knows of no reason why any of the nominees listed above may not be able to serve as a director if elected.

#### **Board Recommendation**

The Board unanimously recommends that you vote "FOR" the election of each of the nominees named above.

#### **Board Refreshment and Key Board Characteristics**

Our Board is committed to periodic board refreshment, which we believe promotes effective board structure and composition. We seek to add directors who contribute to diversity of background, expertise, perspective, age, gender and ethnicity.

Since January 2020, we have elected each of Lawrence J. Minich, Heather L. Neary and Janaki Sivanesan to our Board. These new directors add expertise, perspective, and age and gender diversity. With the addition of these new members, our Board has the following key characteristics:

Diverse: 43% of our Board is female.

Independent: Six of our seven directors (i.e., all of our directors other than our Chief Executive Officer), or 86%, are independent.

Refreshed: Three directors were elected as recently as January 2020.

Young: 86% of our directors are in their 50s or younger.

## **Biographical Information Regarding the Board**

Set forth below is biographical information for each director nominee, each of whom currently serves as a director of the Company.

Joyce DeLucca. Ms. DeLucca has served as a director since 2018. Ms. DeLucca is a Partner of BD Capital Management LLC, a private investment firm focusing on performing and distressed commercial real estate. Until December 2020, Ms. DeLucca was Managing Director at Hayfin Capital Management, LLC, a private investment firm focusing on direct lending, special opportunities, high yield credit and securitized credit. Ms. DeLucca joined Hayfin in January 2018, when Hayfin acquired Kingsland Capital Management LLC. Kingsland was an investment manager specializing in collateralized loan obligations and leveraged credit that was founded by Ms. DeLucca in January 2005, and where she served as Managing Principal and Chief Investment Officer. Ms. DeLucca's career spans 32 years in the debt capital markets, including management of high yield, leveraged loan, distressed and mezzanine assets. Prior to establishing Kingsland, Ms. DeLucca was a Managing Principal at Katonah Capital, an asset manager focusing on leveraged loans and high yield bonds, from 2000 to 2004. Previously, Ms. DeLucca was a Managing Director at Chase Manhattan Bank, where she co-founded Octagon Credit Investors, from 1995 until 1999. Ms. DeLucca was also a Portfolio Manager and Investment Advisor at Fisher Brothers from 1989 to 1995, where she focused on distressed and high yield investing. She began her career as a trader and analyst with Bernstein Macaulay's high yield bond and mortgage-backed securities divisions, where she was employed from 1986 to 1989. Ms. DeLucca served on the Regulatory and Board Nominating Committees of the Loan Sales and Trading Association from 2006 to 2010. She received a B.S. in Finance from Ithaca College in 1986 and is a CFA charterholder.

Scott A. Estes. Mr. Estes has served as a director since 2018, and as the Chair of our Board since January 2024. Mr. Estes served as Executive Vice President-Chief Financial Officer of Welltower Inc. ("Welltower"), a NYSE-listed, S&P 500 constituent REIT focused on healthcare infrastructure, from January 2009 to October 2017. Mr. Estes served as Senior Vice President and Chief Financial Officer of Welltower from March 2006 to January 2009 and as Vice President of Finance of Welltower from April 2003 to March 2006. From January 2000 to April 2003, Mr. Estes served as a Senior Equity Research Analyst and Vice President with Deutsche Bank Securities, a financial services firm, with primary coverage of the Healthcare REIT and Healthcare Services industry sub-sectors. Previously, Mr. Estes served as a Vice President of Bank of America Securities from January 1998 through December 1999 and as an Associate Analyst and Vice President at Morgan Stanley from March 1994 through December 1997. Mr. Estes is a member of the board of trustees of JBG Smith Properties, a NYSE-listed REIT that owns, operates, invests in and develops a mixed-use portfolio of office, multifamily and retail assets concentrated in leading urban infill submarkets in and around Washington, DC, where he serves as the chair of the Audit Committee. Since August 2022, Mr. Estes has served on the board of directors of American Healthcare REIT, Inc., a NYSE-listed REIT that owns and manages a portfolio of healthcare real estate assets, where he serves as Chair of the Audit Committee. Mr. Estes received his B.A. in Economics in 1993 from The College of William and Mary.

Peter M. Mavoides. Mr. Mavoides has been our President and Chief Executive Officer since 2018, and he held similar positions since March 2016 at Essential Properties Realty Trust LLC ("EPRT LLC"), which became our operating partnership in connection with our June 2018 initial public offering. From September 2011 through February 2015, Mr. Mavoides was the President and Chief Operating Officer of Spirit Realty Capital, Inc. ("Spirit"), an NYSE-listed REIT that invests primarily in single-tenant, net leased real estate. While at Spirit, Mr. Mavoides was instrumental in transforming that company from a private enterprise, with approximately \$3.2 billion of total assets and 37 employees at the time of its September 2012 initial public offering, to a public company with approximately \$8.0 billion of total assets and over 70 employees at the time of his departure in February 2015. During his tenure at Spirit, Mr. Mavoides chaired the company's investment committee and led the team that created the infrastructure that acquired over 150 separate investments with an aggregate purchase price of nearly \$2.0 billion and an average investment per property of \$2.6 million over a period of approximately three years. Mr. Mavoides previously worked for Sovereign, as its President and Chief Executive Officer, from May 2003 to January 2011. Sovereign is a private equity firm that focuses on investment opportunities relating to long-term, net-leased real estate. While at Sovereign, Mr. Mavoides developed and implemented a business plan pursuant to which Sovereign grew from a startup to a leading investor focused on single-tenant, net leased properties, and he implemented an investment strategy pursuant to which over \$1.0 billion was invested in net lease transactions. During his tenure at Spirit and Sovereign, Mr. Mavoides was instrumental in structuring the investment of approximately \$4.0 billion in net lease assets. Prior to joining Sovereign, Mr. Mavoides was employed by Eastdil Realty, a subsidiary of Wells Fargo Bank, and worked in the banking group at Citigroup, where he focused on the structuring of sale-leaseback transactions. Mr. Mavoides received a B.S. from the United States Military Academy and an M.B.A. from the University of Michigan.

Lawrence J. Minich. Mr. Minich has served as a director since 2020. Mr. Minich retired in 2019 as an executive officer of Hotshine Holdings, Inc. (d/b/a Mister Car Wash), a private equity-backed company that went public on the NYSE in June 2021. Mister Car Wash is one of the largest car wash operators in the United States. Mr. Minich served as the company's Chief Financial Officer from 1999-2013, at which time he relinquished that position as part of the company's management succession plan, and from 2014-2019 he served as a Vice President of and Special Advisor to Mister Car Wash. During that later period, Mr. Minich continued to work with the company's acquisition team in evaluating and negotiating acquisitions, including the sourcing and negotiation of sale-leaseback transactions. He also served on the company's investment committee and as an advisor to senior management on strategic, operational and administrative matters. Prior to his affiliation with Mister Car Wash, Mr. Minich worked as a financial consultant from 1997-1999 and served as Senior Vice President & Treasurer of Blue Coral, Inc., a privately held manufacturing company in the automotive aftermarket, from 1981-1996, when the company was sold to Quaker State Oil. Earlier in his career, from

1970-1981, Mr. Minich worked in the audit department of Arthur Andersen & Co. Mr. Minich received his B.S. in Accounting from the University of Akron in 1970 and his CPA certificate in 1972.

Heather L. Neary. Ms. Neary has served as a director since 2020. Ms. Neary has served as the President and CEO of Taco John's, a 400 unit quick service restaurant franchise operator, since March 2024. From March 2021 through January 2024, Ms. Neary served as Brand President/KBP Bells for KBP Brands, a large franchisor of Taco Bell, KFC and Arby's operating properties. From November 2015 through January 2021, Ms. Neary was the President of Auntie Anne's, a leading soft pretzel franchisor, with more than 1,800 locations in 48 states and over 25 countries. Ms. Neary joined Auntie Anne's in 2005 and held positions of increasing responsibility, including Vice President, Global Marketing immediately prior to her promotion to President in 2015. During her tenure at Auntie Anne's, Ms. Neary was responsible for various functions, including overseeing marketing, communications, operations, research and development, product innovation and the franchisee leadership team. Prior to joining Auntie Anne's, Ms. Neary held roles in marketing and as a managing editor for a business magazine. In addition to her commercial activities, Ms. Neary serves on the Board of Directors for the National Restaurant Association and on the Board of Directors for Women's Foodservice Forum. She also serves on the Board of Advisors for Penn State Harrisburg and the Advisory Board for Alex's Lemonade Stand Foundation. Ms. Neary received a B.A. from Millersville University in 1999 and an M.B.A. from Penn State University in 2009.

Stephen D. Sautel. Mr. Sautel has served as a director since 2018. Mr. Sautel is a private investor and serves on the board of several companies engaged in diverse businesses. From 2021 to 2023, Mr. Sautel served as a director of Horizon Acquisition Corporation II, a special-purpose acquisition company, and from 2017 to 2022, Mr. Sautel served as a director of CBAM Holdings, LLC, which was sold to affiliates of the Carlyle Group, Inc. in 2022. From 2014 to 2018, Mr. Sautel served as a director of Guggenheim Partners Investment Management Holdings, LLC, a diversified institutional investment management firm. From 2001 to 2014, Mr. Sautel was an investment professional at Guggenheim Capital, LLC, where he held the titles of Senior Managing Director and Chief Operating Officer of the Investments Business. While at Guggenheim, Mr. Sautel co-founded the firm's credit investing business and later was responsible for supervising the firm's investment management operations. Prior to Guggenheim, Mr. Sautel worked at J.H. Whitney & Co., First Chicago Capital Markets, and Arthur Andersen & Co. Mr. Sautel received a B.B.A. from the University of Kentucky in 1991 and an M.B.A. from the University of Michigan in 1996. Mr. Sautel is a CFA charterholder.

Janaki Sivanesan. Ms. Sivanesan has served as a director since 2020. Ms. Sivanesan is a practicing attorney and private investor in early stage and middle market companies. She was also a founding principal of a private equity firm focused on middle market investments. Ms. Sivanesan has over 20 years of legal experience, including practicing as a partner at large international firms. As an independent sponsor-principal and as a legal advisor, Ms. Sivanesan has participated in a wide range of transactions, including mergers and acquisitions, complex corporate financings and restructurings. Ms. Sivanesan has structured and negotiated private equity and debt investments in a range of industries, including technology, healthcare, oil and gas, and real estate development. Ms. Sivanesan also has experience in cross-border transactions related to manufacturing and outsourcing, and is knowledgeable with respect to business operations in India. Ms. Sivanesan has been a member of the Board of Directors of Hurco Companies, Inc. (Nasdaq Global Select Market: HURC), an international industrial technology company, since 2008. Ms. Sivanesan received her Bachelors of Arts in Business Administration, finance, magna cum laude, from Kennesaw State University in 1991 and her Juris Doctor, cum laude, from Case Western Reserve University School of Law in 1995.

#### **Background and Experience of Directors**

When considering whether directors have the experience, qualifications, attributes and skills to enable the Board to satisfy its oversight responsibilities effectively in light of our business and structure, the Board focused primarily on each person's background and experience as reflected in the information disclosed in each of the directors' individual biographies set forth above. The Board believes that the director nominees provide an

appropriate mix of experience, qualifications, attributes and skills relevant to our business. In particular, the Board considered the following important characteristics, among others, with respect to each director:

- Ms. DeLucca—her experience as an investment professional, in particular her familiarity with the debt capital markets and credit analysis, and experience in establishing and managing businesses.
- Mr. Estes—his financial and business experience, including his service as the chief financial officer of a large publicly traded REIT and a board member of two other publicly traded REITs.
- Mr. Mavoides—his status as a founder of our Company and his more than 25 years of experience with net-lease financing and investing in real estate.
- Mr. Minich—his experience as a senior executive at a service-based operating company responsible for, among other things, accessing
  equity and debt capital and sourcing and negotiating sale-leaseback transactions.
- Ms. Neary—her experience in consumer-facing marketing and operations and as a senior executive at several companies with significant retail operations.
- Mr. Sautel—his experience as an investment professional, extensive experience as a board member of other companies, and his familiarity with a broad range of industries.
- Ms. Sivanesan—her experience as an investor in early stage and middle market companies and as a practicing attorney, including her familiarity with complex transactions, mergers and acquisitions, and governance matters.

Board Nominee	Total Years of Experience	REIT / Public Co. Board	Public Co. Leadership	Real Estate Operations	Real Estate Finance	Finance & Capital Markets	Accounting & Tax	Retail / Commercial Operations	Legal
Joyce DeLucca	36				<u> </u>				
Scott A. Estes	30	$\checkmark$	✓	$\checkmark$	$\checkmark$	$\checkmark$	$\checkmark$		
Peter M. Mavoides	34	$\checkmark$	$\checkmark$	$\checkmark$	$\checkmark$	$\checkmark$			
Lawrence J. Minich	54	✓		✓	✓	✓	✓	✓	
Heather L. Neary	25	$\checkmark$		$\checkmark$	$\checkmark$	$\checkmark$		✓	
Stephen D. Sautel	33	$\checkmark$			$\checkmark$	$\checkmark$			
Janaki Sivanesan	30	$\checkmark$							✓

# **Board Leadership Structure**

Our Board currently consists of seven members, each of whom is currently serving for a term expiring at the Annual Meeting and upon the election and qualification of his or her successor.

The Board has no fixed policy with respect to the separation of the offices of Chair of the Board and Chief Executive Officer. The Board retains the discretion to determine, at any time, whether to combine or separate the positions as it deems to be in the best interests of the Company. However, the Board currently believes that separating the positions of Chief Executive Officer and Chair is an integral part of effective corporate governance, because it improves the ability of the Board to exercise its oversight role by having a director who is not a member of management serve as the Chair of the Board.

# **Board Executive Sessions**

The non-employee members of the Board meet in executive session without management present at the conclusion of each regular Board meeting. Mr. Estes, the Chair of our Board, acts as the Chair at all of these executive sessions.

# **Board of Directors Role in Risk Oversight**

One of the key functions of our Board is informed oversight of our risk management process. Our Board administers this oversight function directly, with support from its four standing committees, the Audit Committee, the Compensation Committee, the Nominating and Corporate Governance Committee and the Investment Committee, each of which oversees our management of risks specific to its respective areas of oversight. In particular, as more fully described below, our Audit Committee has the responsibility to consider and discuss our major financial risk exposures and the steps our management has taken to monitor and control these exposures, including guidelines and policies to govern the process by which risk assessment and management is undertaken. The Audit Committee also monitors compliance with legal and regulatory requirements, in addition to oversight of the performance of our internal audit function. Our Compensation Committee assesses and monitors whether any of our compensation policies and programs have the potential to encourage excessive risk-taking. See "Executive Compensation—Compensation Risk Assessment." Our Nominating and Corporate Governance Committee provides oversight with respect to corporate governance and ethical conduct and monitors the effectiveness of our corporate governance guidelines. As part of its oversight of our governance and related policies and procedures, the Nominating and Corporate Governance Committee also monitors enterprise-level and ESG specific risk. Our Investment Committee reviews and approves certain of our proposed investments.

#### **Meetings and Attendance**

During the year ended December 31, 2023, the Board met nine times. No director attended fewer than 75% of the total number of Board meetings and committee meetings on which he or she served that were held during the year ended December 31, 2023 and that were held while such person was a director of the Company or member of such committee. The Board has four standing committees: the Audit Committee, the Compensation Committee, the Nominating and Corporate Governance Committee and the Investment Committee. The charters of the Audit Committee, the Compensation Committee and the Nominating and Corporate Governance Committee are available on our investor relations website at http://investors.essentialproperties.com. The Board may establish other committees as it deems necessary or appropriate from time to time. We do not have a formal policy regarding attendance by members of the Board at annual meetings of stockholders. Mr. Paul T. Bossidy, our former Board chair, Ms. DeLucca and Messrs. Estes, Mavoides and Sautel attended our 2023 annual meeting of stockholders.

#### **Board Committees**

Audit Committee

Our Board has adopted an Audit Committee charter, which defines the Audit Committee's principal functions, including oversight related to:

- the integrity of our financial statements;
- our compliance with legal and regulatory requirements;
- the evaluation of the qualifications and independence of our independent registered public accounting firm; and
- the performance of our internal audit function.

The Audit Committee is also responsible for engaging, evaluating, compensating and overseeing an independent registered public accounting firm, reviewing with the independent registered public accounting firm the plans for and results of the audit engagement, approving services that may be provided by the independent registered public accounting firm, including audit and non-audit services, reviewing the independence of the independent registered public accounting firm, considering the range of audit and non-audit fees and reviewing the adequacy of our internal accounting controls. The Audit Committee also prepares the audit committee report required by SEC regulations to be included in our annual report or proxy statement.

During the year ended December 31, 2023, the Audit Committee met four times. The current members of the Audit Committee are Ms. Sivanesan and Messrs. Estes and Minich. Our Board has determined that (i) each of Ms. Sivanesan, Mr. Estes and Mr. Minich qualifies as an "audit committee financial expert," as such term has been defined by the SEC in Item 407(d)(5) of Regulation S-K, and (ii) each member of our Audit Committee is "financially literate" as that term is defined by NYSE listing standards and meets the definition for "independence" for the purposes of serving on our Audit Committee under NYSE listing standards and Rule 10A-3 under the Securities Exchange Act of 1934, as amended (the "Exchange Act").

#### Compensation Committee

Our Board has adopted a Compensation Committee charter, which defines the Compensation Committee's principal functions to include:

- assisting the independent directors in discharging the Board's responsibilities relating to compensation of the Company's executive
  officers and directors and approving individual executive officer compensation intended to attract, retain and appropriately reward
  employees in order to motivate their performance in the achievement of the Company's business objectives and align their interests with
  the long-term interests of the Company's stockholders;
- reviewing and recommending to the Board compensation plans, policies and programs; and
- preparing the compensation committee report on executive compensation included in the Company's annual report or proxy statement.

The Compensation Committee has the authority, in its sole discretion, to retain or obtain the advice of an independent compensation consultant, legal counsel or other adviser as it deems appropriate. The committee may form and delegate authority to subcommittees consisting of one or more members when it deems appropriate.

During the year ended December 31, 2023, the Compensation Committee met four times. During the year ended December 31, 2023, the Compensation Committee was constituted of Mr. Bossidy and Mses. DeLucca and Neary. Following Mr. Bossidy's retirement from our Board on December 31, 2023, Mr. Estes joined the Compensation Committee. Our Board has determined affirmatively that each member of our Compensation Committee meets (or, in the case of Mr. Bossidy, met) the definition for "independence" for the purpose of serving on our Compensation Committee under applicable rules of the NYSE, and each member of our Compensation Committee meets the definition of a "non-employee director" for the purpose of serving on our Compensation Committee under Rule 16b-3 of the Exchange Act.

#### Nominating and Corporate Governance Committee

Our Board has adopted a Nominating and Corporate Governance Committee charter, which defines the Nominating and Corporate Governance Committee's principal functions, to include:

- · identifying, evaluating and recommending individuals qualified to become members of the Board;
- selecting, or recommending that the Board select, the director nominees to stand for election at each annual meeting of stockholders or to fill vacancies on the Board;
- developing and recommending to the Board a set of corporate governance guidelines applicable to the Company;
- supporting the Company's commitment to environmental stewardship and sustainability, corporate social responsibility and effective corporate governance;
- supporting the Company's efforts to manage risks associated with cybersecurity; and
- overseeing the annual performance evaluation of the Board and its committees and management.

In addition, the Nominating and Corporate Governance Committee monitors our overall risk management process at an enterprise level, and during 2023 evaluated various risks and the processes in place to monitor and mitigate such risks, including portfolio risks, operational risks, balance sheet risks and human capital risks.

During the year ended December 31, 2023, the Nominating and Corporate Governance Committee met four times. Our Nominating and Corporate Governance Committee is composed of Messrs. Minich and Sautel, and Mses. Neary and Sivanesan, with Mr. Sautel serving as chair. Our Board has determined affirmatively that each member of our Nominating and Corporate Governance Committee meets the definition of independence under NYSE listing standards.

The Nominating and Corporate Governance Committee considers candidates for director suggested by its members, as well as by management and our stockholders, if such candidates meet the Nominating and Corporate Governance Committee's criteria for Board membership, evaluating them in the same manner in which the committee evaluates other candidates. Such recommendations should be made in writing to the Nominating and Corporate Governance Committee or the Corporate Secretary of the Company and should include a description of the qualifications of the proposed candidate.

A stockholder who desires to suggest a prospective nominee for the Board should notify the Corporate Secretary of the Company, at 902 Carnegie Center Boulevard, Suite 520, Princeton, New Jersey 08540. The Nominating and Corporate Governance Committee has the authority and right to retain a search firm to identify or evaluate potential nominees if it so desires.

In evaluating candidates to serve on the Board, the Nominating and Corporate Governance Committee's objective is to select individuals with experience, qualifications, attributes and skills that can assist the Company and the Board in achieving their objectives. The Nominating and Corporate Governance Committee considers (i) individual qualifications, including relevant career experience, strength of character, maturity of judgment, experience in, and familiarity with, the Company's business and industry and (ii) all other factors it considers appropriate, which may include age, diversity of background, existing commitments to other businesses, potential conflicts of interest, legal considerations, corporate governance background (including experience as a board member or officer of another publicly held company), financial and accounting background, executive compensation background and the size, composition and combined expertise of the existing Board. Though neither the Board nor the Nominating and Corporate Governance Committee has a formal policy concerning diversity, the Board values diversity, believes diversity should be considered in the director identification and nominating process, and seeks director nominees that have a diverse range of views, backgrounds and leadership, as well as business experience. The Nominating and Corporate Governance Committee also considers the extent to which the candidate would fill a present need on the Board.

Once the Nominating and Corporate Governance Committee has identified a prospective nominee, the committee will make an initial determination as to whether to conduct a full evaluation of the candidate. This initial determination will be based on the information provided to the Nominating and Corporate Governance Committee with the recommendation of the prospective candidate, as well as the Nominating and Corporate Governance Committee's own knowledge of the prospective candidate, which may be supplemented by inquiries to the person making the recommendation or others.

As set forth in the Company's current bylaws, the deadline for providing notice of stockholder nominations, which must contain the information required by the Company's bylaws, is not less than 120 calendar days nor more than 150 calendar days prior to the first anniversary of the date the Company's Proxy Statement was released to stockholders in connection with the previous year's annual meeting. In addition to satisfying the notice requirements under our bylaws, stockholders who intend to solicit proxies in support of director nominees other than management's nominees must comply with the additional requirements of Rule 14a-19(b) under the Exchange Act, including providing a statement that such stockholder intends to solicit the holders of shares representing at least 67% of the voting power of the Company's shares entitled to vote on the election of

directors in support of director nominees other than management's nominees at least 60 days before the anniversary of the prior year's annual meeting. Please see "Other Matters – Stockholder Proposals for the 2025 Annual Meeting."

Investment Committee

The Board has also implemented an Investment Committee, comprised of three of our independent directors, to review and approve certain of our proposed investments that fall outside of management's standard approval authority based on the size of the total investment or the type of investment, among other things. During the year ended December 31, 2023, the Investment Committee met seven times. Our Investment Committee is composed of Mses. DeLucca and Sivanesan and Mr. Minich.

# Corporate Governance Guidelines and Code of Conduct

The Board has adopted Corporate Governance Guidelines and a Code of Business Conduct and Ethics that applies to all of our directors, officers and employees. The current versions of these and other corporate governance documents are available free of charge on the Company's website (http://www.essentialproperties.com) in the investor relations section under Governance Documents and in print to any stockholder who requests copies by contacting the Company at 902 Carnegie Center Boulevard, Suite 520, Princeton, New Jersey 08540, Attention: Corporate Secretary.

# Anti-Hedging, Anti-Pledging and Anti-Short Sale Policies

The Board considers it inappropriate for any director, officer or employee of the Company to enter into transactions that allow such a holder to own securities issued by the Company (or securities exercisable, convertible into or exchangeable therefor) without the full risks and rewards of ownership, as this potentially separates the holder's economic interests from those of other security holders. Therefore, the Company prohibits the purchase or sale of puts, calls, options or other derivative securities based on the Company's securities by directors, officers or employees of the Company. Hedging or monetization transactions, such as forward sale contracts, in which the stockholder continues to own the underlying security without all the risks or rewards of ownership are also prohibited by such persons. Further, members of our Board and executive officers are prohibited from pledging or otherwise encumbering Company securities as collateral for indebtedness. Additionally, our directors, officers and employees are prohibited from engaging in short sales of our common stock.

#### Family Relationships

There are no family relationships among any of our directors or executive officers.

#### **Director Compensation**

#### 2023 Director Compensation Table

The following table shows the compensation earned by our non-employee directors for services during 2023. Directors employed by us are not entitled to receive compensation for their services as a director. Mr. Mavoides, our President and Chief Executive Officer and a member of our Board, received no separate compensation for serving on our Board during 2023. Please see the "2023 Summary Compensation Table" for a summary of the compensation received by Mr. Mavoides with respect to 2023.

Name	Fees Earned or Paid in Cash (\$000s)		Stock Awards <sup>(1)</sup> (\$000s)		Total (\$000s)
Paul T. Bossidy <sup>(2)</sup>	\$	188	\$	202	\$ 390
Joyce DeLucca	\$	75	\$	99	\$ 174
Scott A. Estes	\$	85	\$	99	\$ 184
Lawrence J. Minich	\$	80	\$	99	\$ 179
Heather L. Neary	\$	75	\$	99	\$ 174
Stephen D. Sautel	\$	75	\$	99	\$ 174
Janaki Sivanesan	\$	80	\$	99	\$ 179

<sup>(1)</sup> The stock award amounts in this column reflect the aggregate fair value on the grant date computed in accordance with FASB ASC Topic 718. That fair value was calculated based on the number of share units subject to the award multiplied by the average market price on the date of grant. In addition, in the case of Mr. Bossidy, this amount includes approximately \$103,000, representing the incremental fair value associated with a modification to his unvested restricted stock units ("RSUs") to provide for accelerated vesting upon his retirement from the Board on December 31, 2023. As of December 31, 2023, each of Messrs. Estes, Minich, and Sautel and Mses. DeLucca, Neary and Sivanesan had 3,988 unvested RSUs outstanding.

With respect to 2023, each of our non-employee directors received, as compensation for services as a director, an annual award of \$100,000 of RSUs, with the actual grant date fair value determined by dividing \$100,000 by our stock price on the grant date and rounding down to the nearest share, and an annual cash retainer of \$60,000. The equity awards granted to our non-employee directors were made pursuant to our Essential Properties Realty Trust, Inc. 2023 Incentive Plan (the "2023 Incentive Plan") and are scheduled to vest on the earlier to occur of (i) the first anniversary of the date of grant and (ii) the first annual meeting of the Company's stockholders that occurs after the date of grant, subject to the director's continued service on our Board. Our former Chair, Mr. Bossidy, received an additional annual cash retainer of \$120,000. Directors who served on our Audit Committee, other than the chair of the committee, received an additional annual cash retainer of \$12,500, and directors who served on each of our Compensation Committee and Nominating and Corporate Governance Committee, other than the chairs of such committees, received an additional annual cash retainer of \$7,500. The director who served as chair of the Audit Committee received an additional annual cash retainer of \$25,000, and the directors who served as chairs of the Compensation Committee and the Nominating and Corporate Governance Committee each received an additional annual cash retainer of \$15,000.

Directors receive pro-rated amounts of the annual cash retainer and annual RSU award for the portion of the first year in which they are appointed or elected to serve as a Board member or committee chair.

# **Director Independence**

After reviewing all relevant relationships and considering the NYSE requirements for independence, the Board has determined that each of Messrs. Bossidy, Estes, Minich and Sautel, and Mses. DeLucca, Neary and Sivanesan is (or, in the case of Mr. Bossidy, was) an "independent director" as such term is defined by the applicable rules and regulations of the NYSE.

<sup>(2)</sup> Mr. Bossidy retired from our Board on December 31, 2023. Prior to his retirement, Mr. Bossidy served as Chair of our Board and as a member of the Compensation Committee.

# **Certain Relationships and Related Party Transactions**

Our Board has adopted a written policy regarding certain transactions with related parties, which we refer to as our "related party transaction policy." Our related party transaction policy requires all "related party transactions" to be promptly disclosed to the person designated by our Chief Executive Officer as the compliance officer. All related party transactions must be approved or ratified by either the Board or a duly authorized committee thereof. As a general rule, directors interested in a related party transaction will recuse themselves from any vote on a related party transaction in which they have an interest. The Board or an appropriate committee thereof will consider all relevant facts and circumstances when deliberating such transactions, including whether such transactions are in the best interests of the Company.

A "related party transaction" is a transaction directly or indirectly involving any "related party" that is required to be disclosed under Item 404(a) of Regulation S-K. In general, Item 404(a) requires disclosure of any transaction occurring during a fiscal year, or any currently proposed transaction, involving the Company where the amount involved exceeds \$120,000, and in which any related person had or will have a direct or indirect material interest. In general, a "related party" is any person who is or was a director, nominee for director, or executive officer of the Company at any time since the beginning of the relevant fiscal year; any person known by the Company to be the beneficial owner of more than 5% of the Company's common stock when the transaction is expected to occur; and immediate family members of persons in the foregoing categories.

During 2023, the Company did not have any related party transactions.

# **EXECUTIVE COMPENSATION**

# Proposal No. 2—Advisory Vote to Approve the Compensation of our Named Executive Officers

In accordance with the Dodd-Frank Wall Street Reform and Consumer Protection Act of 2010 (the "Dodd-Frank Act") and Rule 14a-21 under the Exchange Act, the Company requests that our stockholders cast an advisory vote to approve the compensation of the Company's named executive officers ("NEOs") identified under the "Compensation Discussion and Analysis" section in this Proxy Statement. This proposal, commonly known as the "say-on-pay" proposal, gives our stockholders the opportunity to express their views on the compensation of our NEOs. This vote is not intended to address any specific item of compensation, but rather the overall compensation of our NEOs. Accordingly, we ask our stockholders to vote "FOR" the following resolution at the Annual Meeting:

"RESOLVED, that the Company's stockholders approve, on an advisory basis, the compensation of the Company's named executive officers, as disclosed in the Company's Proxy Statement for its 2024 Annual Meeting of Stockholders pursuant to the compensation disclosure rules of the SEC, including the Compensation Discussion and Analysis, the Summary Compensation Table and the other related tables and disclosures."

Details concerning how we implement our compensation philosophy and structure our plans to meet the objectives of our compensation program are provided in the section titled "Compensation Discussion and Analysis" set forth in this Proxy Statement. In particular, we discuss how we design performance-based compensation programs and set compensation targets and other objectives to maintain a close correlation between executive pay and Company performance.

This vote is advisory and will not be binding upon the Company, the Board or the Compensation Committee, nor will it create or imply any change in the duties of the Company, the members of the Board or the members of the Compensation Committee. The Board and the Compensation Committee will, however, take into account the outcome of the vote when considering future executive compensation decisions. The Board values constructive dialogue on executive compensation and other significant governance topics with the Company's stockholders and encourages all stockholders to vote their shares on this important matter.

#### **Vote Required**

Approval, on an advisory basis, of the compensation of the Company's NEOs, as disclosed in this Proxy Statement, requires the affirmative vote of a majority of the votes cast on the matter at the Annual Meeting.

#### **Board Recommendation**

The Board unanimously recommends that you vote "FOR" the resolution to approve, on an advisory basis, the compensation of the Company's NEOs as disclosed in this Proxy Statement.

# **Executive Officers**

Set forth below is biographical information with respect to our Executive Vice President, Chief Financial Officer, Treasurer and Secretary, Mr. Mark E. Patten. The biographical information of our President and Chief Executive Officer, Mr. Mavoides, who also serves as a director of the Company, is available above in the section titled "Governance—Biographical Information Regarding the Board."

Mark E. Patten, age 60. Mr. Patten has been our Executive Vice President, Chief Financial Officer and Treasurer since August 10, 2020. He was elected as our Secretary on March 30, 2022. Previously, Mr. Patten served as Senior Vice President and the Chief Financial Officer of CTO Realty Growth, Inc., previously known as Consolidated-Tomoka Land Co., a publicly traded, diversified real estate operating company, since April 16,

2012. Since November 26, 2019, Mr. Patten was also Senior Vice President, Chief Financial Officer and Treasurer of Alpine Income Property Trust, Inc., a publicly traded REIT that invests in single-tenant net lease retail properties throughout the United States. In connection with his election as our Chief Financial Officer, Mr. Patten resigned from his positions with CTO Realty Growth, Inc. and Alpine Income Property Trust, Inc., effective as of July 31, 2021. Mr. Patten's prior experience includes his tenure, from January 2004 until the sale of the company in April 2007, as Senior Vice President and Chief Accounting Officer of CNL Hotels & Resorts, Inc., a public, non-traded lodging REIT with approximately \$7.7 billion in total assets.

Mr. Patten began his career at KPMG in September 1986, and he was elected into the partnership in July 1997. Mr. Patten's experience involves various aspects of finance, capital markets, accounting, real estate development and operations, financial and SEC reporting, treasury management and risk management. Mr. Patten graduated from the University of Florida with a B.S. in Accounting.

#### **Compensation Discussion and Analysis**

In this section, we describe the material components of our executive compensation program for our NEOs, whose compensation is set forth in the 2023 Summary Compensation Table and other compensation tables contained in this Proxy Statement. We also provide an overview of our executive compensation philosophy and the factors that we consider relevant to the analysis of our executive compensation program. Our NEOs during 2023 were:

- · Peter M. Mavoides, our President and Chief Executive Officer; and
- Mark E. Patten, our Executive Vice President, Chief Financial Officer, Treasurer and Secretary.

# **Business Highlights**

Our Business. We are an internally managed real estate company that acquires, owns and manages primarily single-tenant properties that are net leased on a long-term basis to middle-market companies operating service- oriented or experience-based businesses. We have a diversified portfolio that is comprised of properties leased to tenants in 16 distinct industries, including businesses such as early childhood education, restaurants (primarily quick service restaurants), medical and dental services, car washes, automotive services, convenience stores and equipment rental and sales.

Highlights of 2023 included the following:

We grew our net income, net income per share, AFFO<sup>(1)</sup> and AFFO per share significantly. We grew our net income in 2023 by \$56.7 million, or 42%, versus 2022, net income per share by \$0.26, or 26%, versus 2022; and we grew our nominal AFFO in 2023 by \$44.6 million, or 21%, versus 2022, and AFFO per share by \$0.12, or 8%, versus 2022.

We completed a record level of investments. In the fourth quarter of 2023, we completed \$314.9 million of gross investments, at a weighted average cash cap rate of 7.9%, the second highest level of quarterly investments in the Company's history. For the full year 2023, we completed \$1.0 billion of gross investments in 293 properties in 126 transactions at a weighted average cash cap rate of 7.6%, the highest level of annual gross investments in the Company's history.

We maintained a strong balance sheet with conservative leverage and significant liquidity. As of December 31, 2023, our net debt-to-annualized adjusted EBITDAre<sup>(1)</sup> was 4.4x, and 100% of our debt was unsecured. As of December 31, 2023, our liquidity totaled \$779.6 million, including \$49.0 million in cash (including restricted cash available for future investment), \$130.6 million available upon settlement of our outstanding forward equity contracts and \$600.0 million available on our unsecured revolving credit facility.

We successfully accessed the debt and equity capital markets. We raised \$639.2 million in gross proceeds through two follow-on common equity offerings and our ATM Program. In February 2023 and September 2023, we completed underwritten follow-on primary offerings, selling 8,855,000 and 12,006,000 shares of

our common stock, respectively, on a forward basis for gross proceeds of \$217.8 million and \$276.1 million, respectively. During 2023, we also sold 5,931,654 shares of common stock under our ATM Program, generating \$145.2 million in gross proceeds. In August 2023, we completed a \$450.0 million term loan maturing in February 2029.

We continued to grow, strengthen and diversify our portfolio. As of December 31, 2023, our total gross investment in real estate was \$4.9 billion, representing 1,873 properties (including 136 properties that secure loans receivable) operated by 374 tenants, as compared to \$4.1 billion, representing 1,653 properties (including 153 properties that secure loans receivable) operated by 350 tenants, as of December 31, 2022. Our top ten tenants accounted for less than 19% of our annualized base rent, with our largest tenant accounting for just 3.8%, as compared to 18.0% and 3.4% as of December 31, 2022. As of December 31, 2023, our weighted average lease term was 14.0 years, our weighted average rent coverage ratio was 3.8x and our portfolio was 99.8% leased.

We increased our dividend. Our annualized dividend for the three months ended December 31, 2023 of \$1.14 per share of common stock represents an increase of \$0.04 per share, or approximately 3.6%, over our annualized dividend for the three months ended December 31, 2022.

We advanced our ESG strategy, including our ability to address sustainability measures. Our ESG accomplishments during 2023 include the following:

<u>Corporate Responsibility Report:</u> We issued our inaugural Corporate Responsibility Report in March 2023.

Environmental: Approximately 99% of the properties we acquired in 2023 were leased under our Green Lease, providing us with the contractual right to implement energy efficient upgrades at those properties.

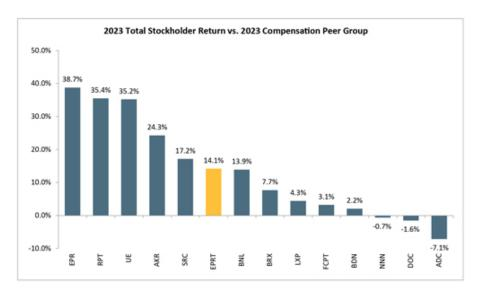
<u>Social:</u> As part of our compensation program, all employees participate in our equity incentive plan. Accordingly, 100% of our employees are stockholders in the Company, promoting alignment of interests with all of our stockholders.

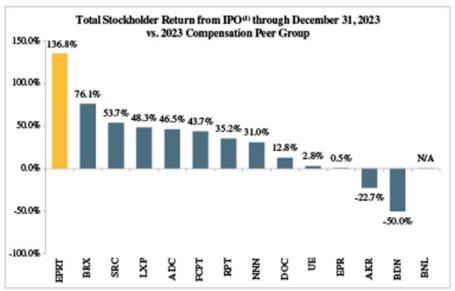
Governance: Our Board, Audit Committee, Nominating and Corporate Governance Committee and Compensation Committee met with management at least quarterly and held executive sessions independent of management. Additionally, we adopted or amended key governance policies in 2023.

<u>Cybersecurity</u>: Our Board, its committees and management are actively involved in our overall enterprise risk management program, including assessing, identifying and managing material risks from cybersecurity threats.

(1) Non-GAAP financial measures. See Annex A for a reconciliation of non-GAAP financial measures to the most directly comparable financial measures calculated in accordance with GAAP.

2023 Total Stockholder Return. Our strategic objective is to create value for our stockholders over the long term by delivering strong operational performance, which we believe will result in appreciable total stockholder return ("TSR"), which considers both the change in the price per share of our common stock on the NYSE and the dividends paid per share of common stock during the relevant period. The following charts illustrate our TSR during 2023 and since our initial public offering in June 2018 through December 31, 2023, relative to the 2023 Compensation Peer Group (as defined below). As presented in the second chart below, from our initial public offering in June 2018 through December 31, 2023, we have the highest TSR relative to the 2023 Compensation Peer Group.



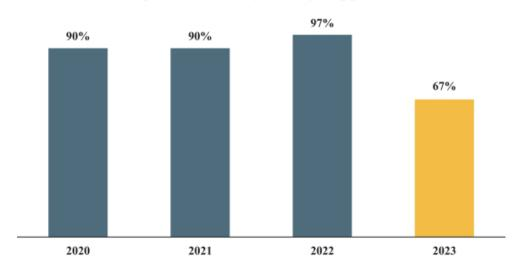


<sup>(1)</sup> Our common stock began trading on the NYSE on June 21, 2018.

#### Consideration of Prior Say-on-Pay Results

In its annual compensation review process, the Compensation Committee considers whether the Company's executive compensation program is aligned with the interests of stockholders. The Company provides stockholders with the opportunity for an advisory (non-binding) vote on our executive compensation program (a "Say-on-Pay" vote). In 2023, the Compensation Committee's review considered, among other things, the Say-on-Pay vote in connection with the 2023 Annual Meeting of Stockholders, which was approved by approximately 67% of the votes cast on the 2023 Say-on-Pay vote. Prior to 2023, we had received strong say-on-pay support since the first Say-on-Pay vote of our stockholders in 2020, as illustrated by the corresponding chart.

# Average Historical Say-on-Pay Support: 86%



# Stockholder Outreach

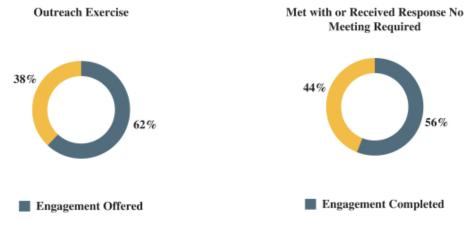
The Board believes that engaging in stockholder outreach is an essential element of strong corporate governance. The Board seeks to take a collaborative approach to issues of importance to our investors with the intention of better understanding the views and insights of our investors on key issues.

In response to the results of the non-binding Say-on-Pay vote at the 2023 Annual Meeting and the approximately 33% of votes cast against the 2023 Say-on-Pay proposal, the Compensation Committee initiated the Outreach Exercise to seek stockholder input regarding our executive compensation programs and practices. The members of our Compensation Committee, including our current and former Chairs of the Board, participated in the Outreach Exercise, as did certain members of Company management.

The Outreach Exercise offered to engage with stockholders who held 62% of the Company's outstanding shares as of December 31, 2023; these stockholders included our ten largest stockholders and 15 of our 30 largest stockholders as of such date. Members of the Compensation Committee, including the current and former Chairs of the Board, and certain members of Company management ultimately met with stockholders who held 50% of our outstanding shares as of December 31, 2023; and stockholders holding 6% of the Company's outstanding shares as of such date indicated that they did not have a need to meet with the Compensation Committee regarding the Company's executive compensation programs and practices. The Compensation Committee discussed a number of topics during the Outreach Exercise, including the one-time award granted to our CEO in 2022, the structure of our performance-based equity program and our compensation philosophy.

# Who We Engaged

Over the period from July 2023 through March 2024, members of our Compensation Committee, including the current and former Chairs of our Board, and members of our executive management team, excluding our President & CEO, have engaged with many of our largest institutional stockholders.



(1) As of December 31, 2023

# How We Engaged

We held virtual meetings, conducted calls and otherwise engaged with our stockholders on topics including, but not limited to, our business strategy and performance, our executive compensation structures and practices, their views and insights on executive compensation, as well as, governance and ESG matters.

# How We Responded

Based on the feedback received through the Outreach Exercise, and also based on input from the third-party compensation consultant, the Compensation Committee made certain adjustments for the 2024 compensation programs as follows:

Compensation Factor		
Performance-Based	<b>Equity</b>	Vesting

# Feedback and Analysis ce is for performance-base

 Preference is for performance-based equity components to be based on objective performance criteria and not include any subjective assessments.

#### Actions Taken for 2024

- Eliminated subjective determinations from the performance-based component of the long-term equity incentive compensation awarded in 2024 (relating to the three year performance period ending December 31, 2026).
- Performance-based portion of these awards will be determined entirely based upon the Company's TSR relative to the 2024 TSR peer group over the performance period.

#### **Transparency**

Alignment Between Management and Stockholders' Interest

- More clarity is preferred including around performance goals used for RSUs granted to our CEO as part of his 2022 employment agreement.
- Compensation program should provide for significant alignment between management's interests and stockholders' interests.
- Added absolute TSR modifier; if we achieve a percentile rank based on relative TSR of at least the 50th percentile, but absolute TSR is negative, the award eligible to be earned will be reduced by 25% (but in no event will such reduction result in the eligibility to vest in an award of less than 100% of target.)
- Enhanced disclosure throughout the CD&A.
- Included additional detail around the vesting terms for the 2022 RSUs granted to our CEO.
- As discussed above, 2024
   performance-based RSUs were
   modified to only include TSR metrics
   (including adding an absolute TSR
   modifier).
- Increased the beneficial ownership of shares of the Company's common stock (including securities convertible into or exercisable or exchangeable for common stock) the Company's CEO is required to hold from five to six times annual base salary.
- Added a requirement whereby 50% of granted equity compensation must be retained (not sold or transferred) by an executive until the ownership guidelines are met.

With these changes, the Board continues to believe that the structure of our executive compensation program remains strong, performance-oriented, and aligned with the interests of our stockholders.

#### **Executive Compensation Program Highlights**

Our executive compensation program is designed to appropriately link our NEO compensation to both our short-term operational performance and our long-term market performance. The following table highlights some key features of our executive compensation program. We believe these practices promote substantial alignment with our stockholder's interests, and reflect good governance and corporate responsibility.

- ✓ What We Do:
- ✓ We Pay for Performance: A substantial portion of our compensation is not guaranteed but rather is at risk in that it is linked to the achievement of key operating and financial goals as measured by clear pre-established metrics. On average, 83% of our NEOs' total direct compensation is performance-based and/or at risk.
- We Balance Short-Term and Long-Term Incentives: Our incentive programs provide a balance of annual and longer-term incentives, including a variety of performance metrics that measure both absolute and relative performance.
- √ We Can Claw Back Incentive Compensation: Our independent directors are required to recoup excess incentive compensation from an NEO if the Company's financial results are restated due to failure to comply with the securities laws.
- We Seek the Input of our Stockholders: Annually, we present our executive compensation to a "Say-on-Pay" vote by our stockholders.
- √ We Seek Alignment with Our Stockholders: We require both our NEOs and our directors to maintain a meaningful ownership stake in the Company at levels specified in our stock ownership policy. We also ensure our executive compensation structure aligns our long-term objectives with the creation of stockholder value.
- √ We Ensure our Compensation Practices Align with Market: As part X
  of our annual review of executive compensation, we evaluate and
  consider market data for applicable peers.
- √ We Retain an Independent Compensation Consultant: Our
  Compensation Committee engages an independent compensation
  consultant to provide guidance on a variety of compensation matters.

- What We Don't Do:
- X No Automatic Salary Increases or Guaranteed Bonuses: We do not guarantee annual salary increases or bonuses and none of the employment agreements with our NEOs contain such provisions.
- X No Guaranteed Incentives: We do not provide multi-year guaranteed incentive awards for our NEOs.
- X No Current Payment of Dividends or Dividend Equivalents on Unvested Performance-Based RSUs: Dividend equivalents accrue during the vesting period and are only paid to the extent the underlying performance-based RSUs vest.
- X No Excessive Perquisites: Our NEOs are provided with limited perquisites and benefits.
- X No Hedging or Pledging: We have policies that prohibit our directors, officers and employees from hedging their ownership in our stock, and prohibit our directors and executive officers from pledging or otherwise encumbering Company securities as collateral for indebtedness.
- X No Tax Gross-Ups: We do not provide tax gross-ups on any severance, change-in-control or other payments.
- X No Automatic Change in Control Acceleration: We do not provide "single-trigger" accelerated vesting of equity-based awards upon a change in control. See "—Severance and Change in Control Arrangements" below.

# **Compensation Philosophy and Objectives**

Our executive compensation philosophy is designed to promote a pay-for-performance culture where our NEOs performance must contribute to the achievement of measurable financial performance goals of the Company in order to receive their incentive cash compensation and also must deliver meaningful returns or value for our stockholders relative to our peers in order to vest in their equity incentive compensation. Each element of our compensation program (discussed in more detail below) is meant to work toward accomplishing the following objectives:

- To attract and retain highly qualified executive officers;
- To incentivize executive performance that is consistent with our corporate objectives and stockholder interests;

- To maintain a well-balanced compensation program that includes a competitive annual base salary but with a predominant focus on variable at-risk pay through the use of our short-term incentive cash compensation and long-term equity-based compensation; and
- To appropriately consider the risks and rewards of our business while not promoting unnecessary or inappropriate risk-taking.

In 2022, we granted a special one-time retention award of performance-based RSUs to Mr. Mavoides, our President and Chief Executive Officer, in connection with the renewal of his employment agreement for an additional five years. The Company and the Board, including the Compensation Committee, acknowledge that this award requires the achievement of a compounded annual growth rate of the Company's AFFO per share ("AFFO CAGR") over a five-year period that, if achieved, would be consistent with promoting pay-for-performance and delivering meaningful returns or value for our stockholders. It is further acknowledged that the Compensation Committee is firmly committed to not make any special or one-time awards to the Company's executive officers absent extraordinary circumstances.

# **How We Determine Compensation**

Role of the Compensation Committee. The Compensation Committee, operating pursuant to authority delegated to it by the Board, oversees the design, development and implementation of our executive compensation program. The Compensation Committee also administers our compensation plans and awards for the Company's directors and NEOs and is primarily responsible for reviewing and approving our compensation policies and the compensation paid to our NEOs. The Compensation Committee's responsibilities are set forth in its written charter.

Role of Management. Our President and Chief Executive Officer works closely with the Compensation Committee and its independent compensation consultant to analyze relevant peer data and to provide input into the compensation program design. Management assists the Compensation Committee's independent compensation consultant in its review of executive compensation by providing historical compensation information. Management makes recommendations for the program design for the NEOs for consideration by the Compensation Committee, with all compensation decisions made by the Compensation Committee.

Role of Independent Compensation Consultant. In 2023, the Compensation Committee engaged Ferguson Partners Consulting L.P. ("FPC") as its independent compensation consultant to assist the Compensation Committee with the design of our executive compensation program. FPC provided the Compensation Committee with market data and made recommendations regarding the compensation mix and levels with respect to the 2023 executive compensation program described herein. The Compensation Committee has assessed the independence of FPC pursuant to the NYSE rules and the Company concluded that the work performed by FPC did not raise any conflict of interest.

Competitive Market Analysis. In developing our executive compensation program, the Compensation Committee, with the assistance of FPC and management, gathers and reviews the compensation practices, salary levels and target incentive levels of a group of other publicly traded REITs considered by the Compensation Committee to be comparable to the Company in terms of size, business model and geography.

As part of its annual review of executive compensation, the Compensation Committee, in consultation with FPC, reviews peer group composition and assesses whether any adjustments are appropriate. As described below, the Compensation Committee, with input from FPC, made an adjustment to remove three companies from and add two companies to the peer group used for consideration in determining 2023 compensation.

Using the below methodology, the Compensation Committee, with input from FPC, approved the peer group for use in informing 2023 compensation decisions (the "2023 Compensation Peer Group"). In developing the 2023 Compensation Peer Group, the Compensation Committee considered various factors, including:

Size—to identify peers that fall within 0.3x to 3.0x of our market capitalization and total capitalization;

- Business activity—with an emphasis on single tenant properties/triple-net REITs; and
- Geographic location—focus on companies headquartered in the corridor between New York City and Philadelphia, which is in relatively
  close proximity to our corporate headquarters in Princeton, New Jersey.

Market

The companies selected for the 2023 Compensation Peer Group, per the methodology described above, are those the Compensation Committee believes are best suited to provide a meaningful review of current market practices. Changes to the peer group were intended to more accurately reflect our size, operational activity and geography. Changes to the 2023 Compensation Peer Group, as compared to the compensation peer group used to evaluate 2022 compensation decisions, are shown below.

Peers RemovedPeers AddedCareTrust REIT, Inc.Brixmor Property Group Inc.LTC Properties, Inc.NNN REIT, Inc.Uniti Group, Inc.NNN REIT, Inc.

The 2023 Compensation Peer Group consisted of the following 13 public REITs:

			Market Capitalization (\$ in millions)		Total Capitalization	
Company Name	Ticker	Industry			(\$ i	(\$ in millions)
Acadia Realty Trust	AKR	Shopping Centers	\$	1,620	\$	3,967
Agree Realty Corporation	ADC	Free Standing	\$	6,328	\$	8,736
Brandywine Realty Trust	BDN	Office	\$	929	\$	3,094
Brixmor Property Group Inc.	BRX	Shopping Centers	\$	6,995	\$	11,951
Broadstone Net Lease, Inc.	BNL	Free Standing	\$	3,225	\$	5,274
EPR Properties	EPR	Specialty	\$	3,650	\$	7,066
Four Corners Property Trust, Inc.	FCPT	Free Standing	\$	2,291	\$	3,424
LXP Industrial Trust	LXP	Industrial	\$	2,903	\$	4,540
NNN REIT, Inc.	NNN	Free Standing	\$	7,863	\$	12,090
Physicians Realty Trust	DOC	Health Care	\$	3,179	\$	5,385
RPT Realty	RPT	Shopping Centers	\$	1,100	\$	2,075
Spirit Realty Capital, Inc.	SRC	Free Standing	\$	6,184	\$	10,171
Urban Edge Properties	UE	Shopping Centers	\$	2,153	\$	3,907
Median			\$	3,179	\$	5,274
Mean			\$	3,725	\$	6,283
Essential Properties Realty Trust, Inc.	EPRT	Free Standing	\$	4,002	\$	5,604
Relative Percentile Ranking		_		68%-ile		59%-ile

Source: Bloomberg, data as of December 31, 2023.

Note: When applicable, units in an operating partnership, representing non-controlling interests, are included in Market Capitalization and Total Capitalization (as applicable).

In October 2023, the Compensation Committee, with input from FPC, approved the peer group for use in informing 2024 compensation decisions (the "2024 Compensation Peer Group", and, collectively with the 2023 Compensation Peer Group, the "Compensation Peer Groups"). In developing the 2024 Compensation Peer Group, the Compensation Committee considered various factors, including:

• Business activity—Emphasis on single tenant properties/triple-net REITs that fall within 0.5x to 2.5x of our market capitalization and total capitalization (which was lowered from a 0.3x to 3.0x range in prior years); and

• Geographic location—focus on companies headquartered in the corridor between New York City and Philadelphia, which is in relatively close proximity to our corporate headquarters in Princeton, New Jersey, while using a tighter range for comparative companies of 0.5x to 1.5x our size.

The peer groups established by the Committee in consultation with FPC and used for 2023 and 2024 compensation decisions are set forth in the table below:

	2024 Compensation Peer Group: Reviewed in 2023 for Setting	2023 Compensation Peer Group: Reviewed in 2022 for Setting
Peer Company	2024 Compensation	2023 Compensation
Acadia Realty Trust (AKR)	$\checkmark$	$\checkmark$
Agree Realty Corporation (ADC)	$\checkmark$	✓
Brandywine Realty Trust (BDN)		✓
Brixmor Property Group Inc. (BRX)		✓
Broadstone Net Lease, Inc. (BNL)	$\checkmark$	✓
EPR Properties (EPR)	$\checkmark$	✓
First Industrial Realty Trust, Inc. (FR)	$\checkmark$	
Four Corners Property Trust, Inc. (FCPT)	$\checkmark$	✓
LXP Industrial Trust (LXP)	$\checkmark$	✓
NNN REIT, Inc. (NNN)	$\checkmark$	✓
Physicians Realty Trust (DOC)	$\checkmark$	✓
RPT Realty (RPT)		✓
Spirit Realty Capital, Inc. (SRC)	$\checkmark$	✓
Urban Edge Properties (UE)	$\checkmark$	✓
Veris Residential, Inc. (VRE)	$\checkmark$	

In addition to reviewing the appropriateness of each peer company in the 2024 Compensation Peer Group, the Compensation Committee also reviewed the overall composition of the 2024 Compensation Peer Group and noted that the Company ranked at the 65th percentile in terms of Implied Equity Market Capitalization and 55th percentile in terms of Total Enterprise Value when the 2024 Compensation Peer Group was approved in October 2023.

The Compensation Peer Groups are used by the Compensation Committee to evaluate pay level and overall compensation design. We use a different peer group to evaluate TSR, which, as described more fully below under "2023 Performance-Based Component", is an element used in evaluating certain aspects of our performance-based compensation and includes companies that we believe are more similar to us in terms of business operations and industry focus and an appropriate measure of our relative performance.

The Compensation Committee does not target compensation at a specific percentile of peer group data. Rather, the Compensation Committee seeks to develop an overall compensation program that is informed by peer group data, as well as other factors that the committee, in its collective judgment, believes to be relevant. Factors that the Compensation Committee considers include an executive's experience and performance and internal pay equity among the Company's senior management team (considering each executive's respective scope of responsibilities and specific skills, and ability to impact business results) and other business events or conditions.

## **Elements of 2023 Compensation**

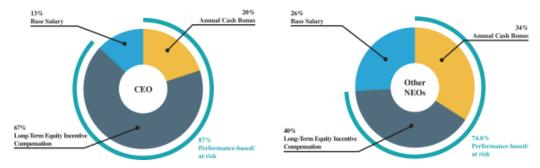
For 2023, the compensation of our NEOs consisted of three principal components:

	Component	Objective	Key Features
Fixed Compensation	Base Salary	Provides a minimum level of cash compensation to the NEOs.	<ul> <li>Used to provide competitive compensation designed to reflect the contributions and skill levels of each executive.</li> </ul>
Variable Compensation	Short-Term Incentive Program	Rewards achievement of annual goals and objectives and provides at-risk opportunities to earn additional compensation linked to Company-wide and individual performance.	<ul> <li>Generally awarded 100% in cash and expressed as a percentage of base salary.</li> <li>75% of our short-term incentive program is performance based (e.g., AFFO<sup>(1)</sup> per share, Net Investments, Cash G&amp;A Expense<sup>(1)</sup>, Same Store Rent Growth, Net Debt-to-Annualized Adjusted EBITDAre Ratio<sup>(1)</sup>, ESG), and the remaining 25% is based on a qualitative assessment of</li> </ul>
	Long-Term Incentive Program	Encourage actions for long-term stockholder value by incentivizing long-term performance and aligning the interests of the NEOs and the stockholders.	<ul> <li>individual performance.</li> <li>Generally, 60% of our Long-Term Incentive Program ("LTIP") is performance-based, and 40% is time-based.</li> </ul>
	Ü	interests of the 14203 and the stockholders.	• With respect to our performance-based 2023 LTIP program, 75% is based on three-year TSR relative to the 2023 TSR Peer Group (as defined below), and 25% is based on a subjective evaluation of achievement of strategic objectives, which was eliminated in 2024. <sup>(2)</sup>
			<ul> <li>With respect to our time-based 2023 LTIP program, awards generally vest in annual increments over a four-year period, subject to continued employment.</li> </ul>

<sup>(1)</sup> Non-GAAP financial measure. See Annex A for a reconciliation of non-GAAP financial measures to the most directly comparable financial measures calculated in accordance with GAAP.

<sup>(2)</sup> We eliminated the subjective component of the performance-based LTIP compensation awarded in 2024 (relating to the three year performance period ending December 31, 2026). Accordingly, the performance-based portion of these awards will be determined entirely based upon our TSR relative to the 2024 TSR peer group over the performance period. Additionally, with respect to these awards, we added an absolute TSR modifier; in the event that we achieve a percentile rank based on relative TSR for the performance period of at least the 50th percentile, but our absolute TSR is negative for the performance period, the award eligible to be earned will be reduced by 25%, provided that in no event will the application of such reduction result in the eligibility to vest in an award of less than 100% of target. See "Executive Compensation - Stockholder Outreach" above.

The following chart presents the overall target mix of compensation elements for the CEO and all other NEOs as a group for 2023:



87% of the overall target mix for our CEO is performance-based/at risk and 74% of the overall target mix for our other NEOs is performance-based/at risk.

Set forth below is a discussion of each of the main components of 2023 compensation for our NEOs. In designing and implementing base salary, short-term incentives and long-term incentives, the Compensation Committee considered, among other things, information provided by FPC to assist it in analyzing the compensation practices of the 2023 Compensation Peer Group and creating an overall compensation program that is designed to be competitive and to appropriately incentivize our NEOs.

Base Salary. Base salary represents a minimum level of cash compensation to our NEOs. Our goal in setting base salary amounts is to provide competitive compensation that reflects the contributions and skill levels of each executive. Based on a review of the market data provided by FPC, and in consideration of strong Company and individual performance, the Compensation Committee determined that an increase to our CEO's and CFO's base salary was appropriate given the following:

- Our CEO's base salary was significantly below the 25th percentile of the 2023 Compensation Peer Group and would continue to be below the 25th percentile even after such 2023 adjustment was made; and
- Our CFO's base salary was also below the 25th percentile of the 2023 Compensation Peer Group and would continue to be below the 50th percentile even after such 2023 adjustment was made.

	2022 Base Salary	2023 Base Salary	Percent <u>Change</u>
Peter M. Mavoides	\$600,000	\$700,000	16.7%
Mark E. Patten	\$425,000	\$475,000	11.8%

Short-Term Incentives. Payment opportunities for cash awards under the annual cash bonus program are expressed as a percentage of base salary and are designed to reflect each individual's contributions to the Company and the market level of compensation for such position. We have designed our annual cash bonus program to motivate the Company's executive officers to achieve performance goals established by the Compensation Committee that reinforce our annual business plan, to assist the Company in attracting and retaining qualified executives and to promote the alignment of the NEOs' interests with those of the Company's stockholders. The following tables show the key components of our short-term incentive plan during 2023, with 75% of our short-term incentive program determined based on pre-established performance goals and the remaining 25% determined based on the Compensation Committee's qualitative assessment of an executive's performance.

	2023 SHORT-TERM INCENTIVE PLAN					
	PERFORMANCE METRICS					
<u>CEO</u>	$\underline{CFO}$					
25%	25%	AFFO PER SHARE <sup>(1)</sup>				
15%	-%	GROSS INVESTMENTS				
%	15%	RECURRING CASH G&A EXPENSE <sup>(1)</sup>				
15%	-%	SAME STORE RENT GROWTH				
15%	25%	NET DEBT TO ANNUALIZED ADJUSTED EBITDA <i>re</i> RATIO <sup>(1)</sup>				
5%	10%	ESG				
25%	25%	INDIVIDUAL PERFORMANCE				

<sup>(1)</sup> Non-GAAP financial measure. See Annex A for a reconciliation of non-GAAP financial measures to the most directly comparable financial measures calculated in accordance with GAAP.

Based on a review of the market data provided by FPC, and in consideration of strong Company and individual performance, the Compensation Committee determined that an increase to our CEO's and CFO's target cash bonus award opportunities, and to our CEO's maximum cash bonus opportunity, was appropriate and warranted to maintain competitiveness with the 2023 Compensation Peer Group and to retain and incentivize our CEO and CFO. For 2023, the Compensation Committee approved the following threshold, target and maximum cash bonus award opportunities, expressed as a percentage of base salary, for each NEO:

		Payout Opportunities <sup>(1)</sup> (as a percentage of base salary)		
Name	Threshold	Target(2)	Maximum <sup>(2)</sup>	
Peter M. Mavoides	50%	150%	250%	
Mark E. Patten	50%	125%	175%	

Straight line interpolation is used to determine payouts for results in between performance levels.

As illustrated in the chart below, Messrs. Mavoides and Patten's annual cash bonuses are weighted 75% based on corporate performance metrics and 25% on a qualitative assessment of individual performance.

	Performanc	
<u>Name</u>	Corporate	Individual
Peter M. Mavoides	75%	25%
Mark E. Patten	75%	25%

Allocation of

The 2023 target opportunities for the CEO and CFO were increased from 140% and 115%, respectively, in 2022, and the 2023 maximum opportunity for the CEO was increased from 200% in 2022 based on a review of competitive compensation levels and a determination that the Company payout opportunities were at the lower end of the 2023 Compensation Peer Group.

<u>Corporate Metrics, Weightings and Results</u>. For 2023, the Compensation Committee identified the following performance criteria (and assigned the associated weightings out of the total) to evaluate corporate performance:

	Allocation of Performance Metrics						
	AFFO Per	Gross	Recurring Cash G&A	Same Store Rent	Net Debt-to- Annualized Adjusted EBITDAre		Individual
<u>Name</u>	Share	Investments	Expense	Growth	Ratio	ESG	Performance
Peter M. Mavoides	25.00%	15.00%	N/A	15.00%	15.00%	5.00%	25.00%
Mark E. Patten	25.00%	N/A	15.00%	N/A	25.00%	10.00%	25.00%

#### 2023 Corporate Metric performance levels and results are shown below:

#### Corporate Performance Metric #1: AFFO Per Share(1)

Weighting	Threshold	Target	High	2023 Results
25.00%	\$1.57	\$1.61	\$1.65	\$1.65

Why is this metric important? We believe Adjusted FFO, which is derived from Core FFO and FFO as described below, is an appropriate supplemental measure of our operating performance and a measure that is used by many investors to evaluate our performance. Funds from operations ("FFO") may facilitate meaningful comparisons of operating performance between periods and among our peers, primarily because it excludes the effect of real estate depreciation and amortization (which are dependent on historical costs and implicitly assume that the value of real estate diminishes predictably over time, rather than fluctuating based on existing market conditions) and net gains and losses on sales. In addition, FFO is a measure commonly used in the Company's industry and we believe that this measure is useful to investors and analysts, because it provides important supplemental information concerning the Company's operating performance. We calculate FFO, Core FFO and Adjusted FFO as described below.

We compute FFO in accordance with the definition adopted by the Board of Governors of the National Association of Real Estate Investment Trusts ("NAREIT"). NAREIT defines FFO as GAAP net income or loss adjusted to exclude extraordinary items (as defined by GAAP), net gain or loss from sales of depreciable real estate assets, impairment write-downs associated with depreciable real estate assets and real estate-related depreciation and amortization (excluding amortization of deferred financing costs and depreciation of non-real estate assets), including the pro rata share of such adjustments of unconsolidated subsidiaries.

We compute Core FFO by adjusting FFO, as defined by NAREIT, to exclude certain GAAP income and expense amounts that we believe are infrequent and unusual in nature and/or not related to our core real estate operations. Items included in calculating FFO that may be excluded in calculating Core FFO include certain transaction-related gains, losses, income or expenses or other non-core amounts as they occur.

We compute Adjusted FFO by modifying Core FFO to include other adjustments to GAAP net income related to certain items that we believe are not indicative of operating performance, including straight-line rental revenue, non-cash interest expense, non-cash compensation expense, other amortization and non-cash charges, capitalized interest expense and transaction costs. The Threshold, Target and High levels are determined based on annual forecasts and are not explicitly tied to prior year results.

Performance: In 2023, we achieved \$1.65 in AFFO per share, resulting in achievement at the High hurdle.

<sup>(1)</sup> AFFO is a non-GAAP financial measure. See Annex A for a reconciliation of non-GAAP financial measures to the most directly comparable financial measures calculated in accordance with GAAP.

#### Corporate Performance Metric #2: Gross Investments

Weighting	Threshold	Target	High	2023 Results
0.00% to 15.00%	\$600 million	\$800 million	\$1,000 million	\$1,013 million

Why is this metric important? Gross investments is the primary metric by which the Company tracks how much it is investing in growing its portfolio, and therefore how well it is advancing its external growth strategy. The Threshold, Target and High levels are determined based on annual forecasts of gross investment activity and are not explicitly tied to prior year results.

Gross investments is calculated as the purchase price of investments made during the year ended December 31, 2023.

Performance: In 2023, we achieved \$1,013 million in gross investments, resulting in achievement exceeding the High hurdle.

#### Corporate Performance Metric #3: Recurring Cash G&A Expense<sup>(1)</sup>

Weighting	Threshold	Target	High	2023 Results
0.00% to 15.00%	\$23.0 million	\$22.5 million	\$22.0 million	\$21.2 million

Why is this metric important? The Company believes it is appropriate to consider the cash spent on its overhead costs, as this affects the overall cash flow generated by the Company and efficient spending generally is correlated with increasing stockholder value, while recognizing the strategic need for additional cash G&A expense on an absolute year-over-year basis as the Company grows. The Threshold, Target and High levels are determined based on annual forecasts and are not explicitly tied to prior year results.

The Company calculates its cash general and administrative expense ("G&A") as total recognized G&A less certain non-recurring expenses and non-cash expenses, primarily compensation expense (see Annex A).

Performance: In 2023, our cash G&A expense was \$21.2 million, resulting in achievement above the High hurdle.

(1) Cash G&A Expense is a non-GAAP financial measure. See Annex A for a reconciliation of non-GAAP financial measures to the most directly comparable financial measures calculated in accordance with GAAP.

## Corporate Performance Metric #4: Same Store Rent Growth

Weighting	Threshold	Target	High	2023 Results
0.00% to 15.00%	1.30%	1.40%	1.50%	1.45%

Why is this metric important? The Company believes it is appropriate to consider changes in same-store contractual cash rent for the quarter ended December 31, 2023 relative to the quarter ended December 31, 2022 when evaluating its portfolio, as it reflects aspects of our asset management efforts, such as leasing, releasing and dispositions, as well as changes in cash rent due to contractual rent escalation provisions contained in our leases. The same-store portfolio includes all properties owned or serving as collateral for our loans, excluding properties under construction, for the period September 30, 2022 through December 31, 2023. Contractual cash rent refers to the amount of cash rent and interest our tenants/borrowers are contractually obligated to pay pursuant to our leases or mortgage loans (excludes percentage rent and redevelopment properties currently not generating revenue). The Threshold, Target and High levels are determined based on annual forecasts and are not explicitly tied to prior year results.

Performance: In 2023, we achieved 1.45% in Same Store Rent Growth, resulting in achievement between the Target hurdle and the High hurdle.

#### Corporate Performance Metric #5: Net Debt-to-Annualized Adjusted EBITDAre Ratio(1)

Weighting	Threshold	Target	High	2023 Results
15.00% to 25.00%	5.1x	4.9x	4.6x	4.4x

Why is this metric important? The Company's Net Debt-to-Annualized Adjusted EBTIDAre Ratio is a meaningful metric of the Company's leverage and indicative of whether its balance sheet is positioned to fund external growth opportunities while maintaining a conservative long-term leverage profile. The Threshold, Target and High levels are determined based on annual forecasts and are not explicitly tied to prior year results.

The Company calculates its net debt as its gross debt (defined as total debt plus net deferred financing costs and original issue discount on its borrowings) less cash and cash equivalents and restricted cash deposits available for future investment. The Company believes excluding cash and cash equivalents and restricted cash deposits available for future investment from gross debt, all of which could be used to repay debt, provides an estimate of the net contractual amount of borrowed capital to be repaid, which it believes is a beneficial disclosure to investors and analysts.

The Company calculates EBITDA as earnings before interest, income taxes and depreciation and amortization. The Company computes EBITDA*re* in accordance with the definition adopted by NAREIT. NAREIT defines EBITDA*re* as EBITDA (as defined above) excluding gains (or losses) from the sales of depreciable property and real estate impairment losses. The Company presents EBITDA and EBITDA*re* because they are measures commonly used in its industry and the Company believes that these measures are useful to investors and analysts because they provide important supplemental information concerning the Company's operating performance, exclusive of certain non-cash items and other costs. The Company uses EBITDA and EBITDA*re* as measures of its operating performance and not as measures of liquidity.

**Performance**: As of December 31, 2023, we achieved a Net Debt-to-Annualized Adjusted EBITDAre Ratio of 4.4x, resulting in achievement above the High hurdle.

(1) The Net Debt-to-Annualized Adjusted EBITDA*re* Ratio is a non-GAAP financial measure. See Annex A for a reconciliation of non-GAAP financial measures to the most directly comparable financial measures calculated in accordance with GAAP.

## Corporate Performance Metric #6: ESG

Weighting	Threshold	Target	High	2023 Results
5.00% to 10.00%	1.00	3.00	5.00	4.75

Why is this metric important? The Company believes that sustainability, a positive corporate culture that acknowledges the importance of its stockholders, tenants, employees, business associates and good corporate citizenship, and effective corporate governance are critical to its ability to create long-term value for its stockholders. The Company acknowledges that investors, including its stockholders, are increasingly focused on ESG matters in making investment decisions. The Compensation Committee believes that it is appropriate to consider ESG matters when establishing goals for the NEOs and in making certain compensation decisions. To this end, the Compensation Committee engaged in a qualitative evaluation of the Company's ESG initiatives during 2023.

The Compensation Committee considered various matters, including those disclosed under "Corporate Responsibility" above and, in particular:

- implementation of a partnership with an energy management firm that provides tenants with cost saving opportunities and improves the environmental efficiency at certain of our properties;
- the implementation of the modifications to our standard lease terms to provide us with the right to implement certain sustainability measures directly at our properties and to require tenants to periodically provide us, at least annually, with information regarding their resource consumption, such as electricity and water usage;
- adding dedicated resources to help lead and implement our ESG initiatives;
- implementing enhanced sustainability practices at our corporate headquarters;
- developing and maintaining a competitive and equitable compensation program, and a diverse, inclusive and dynamic work environment that provides meaningful opportunities for professional advancement; and
- · robust, meaningful and transparent disclosures and communications with stockholders, the Board and other stakeholders.

**Performance**: Through a qualitative assessment, the Compensation Committee determined that we achieved an ESG score of 4.75, resulting in achievement between the Target hurdle and the High hurdle.

<u>Individual Metrics, Weightings and Results</u>. For 2023, the Compensation Committee considered both qualitative and quantitative criteria, including investor engagement, employee management, investment quality, capital markets activity, asset management, and compliance and reporting performance when determining each NEO's overall individual performance.

Accomplishments made on the individual metrics include the following:

- In 2023, in 126 separate transactions, we invested \$1.013 billion in 293 properties at a going in cash investment yield of 7.6% a record level of gross investments and the highest cash investment yield in our history.
- This 7.6% investment yield for 2023 investments was approximately 376 bps above the 10-Year Treasury Note yield at December 31, 2023.
- The overall health of the our portfolio remained strong, with unit level rent coverage at the end of the year equaling 3.8x, and same store rent growth was 1.5%.
- Our portfolio had 99.8% occupancy and a weighted average remaining lease term of 14.0 years as of December 31, 2023.
- We maintained a conservative leverage level throughout 2023, ending the year at a net debt-to-annualized adjusted EBITDAre level of 4.4x.
- In 2023, we completed two overnight equity offerings, raising \$493.9 million of gross proceeds at an average of \$23.68 per share, representing two of only six equity offerings completed in the net lease REIT space in 2023.
- In the third quarter of 2023, we sourced a \$450 million term loan that matures in 2029, allowing us to pay-off our \$200 million term loan that was scheduled to mature in April 2024.
- During 2023, we held over 170 virtual or face-to-face meetings with investors, attended 13 industry/REIT conferences and completed numerous virtual non-deal roadshows.

2023 Payouts. For 2023, each NEO earned a cash bonus based on the weighted achievement of the corporate and individual performance metrics. The table below shows the actual payouts for each NEO under the annual cash bonus program for 2023 (dollar amounts in thousands):

Name	Actual Payout	% of larget Bonus Opportunity
Peter M. Mavoides	\$ 1,724	164%
Mark E. Patten	\$ 814	137%

Long-Term Incentives. The Compensation Committee makes awards of time-based and performance-based RSUs to our NEOs. The Compensation Committee also makes awards of time-based and performance-based RSUs to key employees of the Company and makes awards of time-based RSUs to directors of the Company. We expect to continue to make equity grants to our NEOs as part of our annual compensation program to align their long-term interests with those of our stockholders and to maintain the competitiveness of our total compensation package.

With respect to 2023, we granted time-based RSUs and performance-based RSUs to our NEOs. These awards are designed to:

- Enable our NEOs to establish meaningful equity stakes in the Company and directly align the interests of our NEOs with those of our stockholders; and
- Enable us to deliver competitive compensation to our NEOs at levels deemed sufficient to attract, retain and motivate our NEOs to seek superior TSR and deliver positive long-term operational performance.

In determining the dollar-denominated value of the 2023 time-based RSU and performance-based RSU grants, the Compensation Committee analyzed:

- The Company's strong operational and TSR performance;
- The role and responsibilities of the individual;
- · Individual performance history; and
- Prevailing market practices based on market data provided by FPC with respect to our 2023 Compensation Peer Group.

In 2023, the Compensation Committee approved the following notional equity grant values (dollar amounts in thousands):

		2023 Target Value of Equity Grant			
	Perform		ne-Based		al Award
Name	Based 1	RSUs	RSUs		Value
Peter M. Mavoides	\$ 2	2,100	1,400	\$	3,500
Mark E. Patten	\$	420 \$	280	\$	700

In review of the market data provided by FPC, and in consideration of Company and individual performance, the Compensation Committee determined that an increase to our CFO's total equity award (\$600,000 in 2022) was appropriate and warranted to maintain competitiveness with the 2023 Compensation Peer Group and to motivate, retain, and incentivize our CFO. Further, we believe providing an increase to our CFO's compensation in the form of equity (60% of which is performance-based and entirely at-risk), best aligns our CFO with stockholders and exemplifies our pay-for-performance philosophy.

Time-based RSUs vest ratably in annual increments over a four-year period, subject to the continued employment of the NEO.

Performance-based RSUs are eligible for vesting at the end of the three-year performance period ending December 31, 2025. 75% of the performance-based RSUs can vest based on the compounded TSR over the

performance period of the Company relative to the 2023 TSR Peer Group (as defined below) and 25% of the RSUs can vest based on the Compensation Committee's subjective evaluation of the achievement of strategic objectives deemed relevant by the Compensation Committee during the performance period. (For 2024, the subjective component of these awards was eliminated and 100% of the performance-based RSUs are scheduled to vest based on the compounded TSR over the performance period of the company relative to the 2024 TSR peer group.)

If earned, shares of common stock representing 50% of the earned amount of performance-based RSUs will vest on December 31, 2025 and the remaining 50% will vest on December 31, 2026, subject to the NEO's continued employment. For purposes of this calculation, TSR is calculated as the compounded annual growth rate, expressed as a percentage, in the value per share of common stock during the performance period due to the appreciation in the price per share of common stock and dividends paid to a stockholder with respect to one share of common stock during the performance period, assuming dividends are reinvested on the ex-dividend date ("Compounded Annual TSR"). For purposes of this calculation, the beginning and ending share price of our common stock and those of the 2023 TSR Peer Group (as defined below) are based on a 20-day trailing average closing stock price.

Holders of time-based RSUs are entitled to dividends when paid by the Company. Holders of performance-based RSUs are not entitled to dividends paid on the underlying common stock. Instead, the number of shares of common stock underlying any performance-based RSU will be increased by an amount equal to (a) the product of the total number of shares subject to such RSU immediately prior to any dividend date multiplied by the amount of any cash dividend paid per share of common stock divided by (b) the fair market value of a share of common stock on such dividend date (any such additional shares shall be subject to the same vesting conditions and payment terms as the shares to which they relate).

**2023 Performance-Based Component**. With respect to the performance-based RSUs granted in 2023 that may be earned and become vested based on the above performance criteria over the performance period, the actual number of performance-based RSUs that may be earned and become vested will be between 0% and 250% of the target amount, depending on our level of achievement of the performance criteria over the performance period. The specific targets and corresponding award levels are contained in the graphic below:

	75% Relative TSR vs	. TSR Peer Group			
3-Year Performance- Vesting RSU	RESULT Threshold Target Maximum	HURDLES 30th Percentile 50th Percentile 75th Percentile			
Award  25% Subjective evaluation of the achievement of strategic objective					
	IF EARNED, 50% VEST AT THE END OF THE PERFORMANCE PERIOD AND THE REMAINING 50% VEST ONE YEAR LATER				

Threshold, target and maximum performance result in the NEOs earning 50%, 100% or 250% of the target number of performance-based RSUs associated with each performance level, with linear interpolation between specified levels. No performance-based RSUs under the performance-based component are earned for performance below the threshold level, and payout is capped at 250% of the target number even if performance exceeds the maximum level.

The peer group used in 2023 for evaluating TSR includes the following companies: Agree Realty Corporation, EPR Properties, Four Corners Property Trust, Inc., Getty Realty Corp., National Retail Properties, Inc., Realty Income Corporation, Spirit Realty Capital, Inc., STAG Industrial, Inc., NetSTREIT Corp., Safehold Inc., Global Net Lease, Inc. and W.P. Carey Inc. (the "2023 TSR Peer Group").

The companies selected for the 2023 TSR Peer Group, per the methodology described above, are those the Compensation Committee believes are best suited to provide a meaningful measure of our performance against our most directly comparable peers. We believe the 2023 TSR Peer Group more accurately reflects the marketplace that we operate in and the number of and ownership structure of our competitors in this marketplace compared to the prior TSR peer group used to evaluate TSR in 2022. Changes to the 2023 TSR Peer Group, as compared to the peer group used to evaluate TSR in 2022, are shown below.

Peers Removed Peers Added

Seritage Growth Properties STORE Capital Corporation NetSTREIT Corp. Safehold Inc. Global Net Lease, Inc. W.P. Carey Inc.

## 2024 Compensation Decisions

In February 2024, in connection with its annual review of the Company's executive compensation program and the Outreach Exercise, the Compensation Committee made the following modifications to the executive compensation program for 2024:

- 100% Objective Metrics for PSUs: Eliminated any subjective determinations from the vesting determination of the performance-based component of the long-term equity incentive compensation awarded in 2024 (relating to the three year performance period ending December 31, 2026). Accordingly, the vesting of the performance-based portion of these awards will be determined entirely based upon our TSR relative to the 2024 TSR peer group over the performance period as well as the NEOs continued service. Additionally, with respect to these awards, the Compensation Committee added an absolute TSR modifier; in the event that we achieve a percentile rank based on relative TSR for the performance period of at least the 50th percentile, but our absolute TSR is negative for the performance period, the award eligible to be earned will be reduced by 25%, provided that in no event will the application of such reduction result in the eligibility to vest in an award of less than 100% of target; and
- Updated Ownership Guidelines: Updated executive and Board stock ownership requirements to include a retention requirement whereby 50% of the stock granted as compensation must be retained (not sold or transferred) by an executive until the ownership guidelines are met.

The graphic below illustrates the specific targets and corresponding award levels for the long-term equity incentive compensation awarded in 2024 following the compensation modifications discussed above:

3-Year
PerformanceVesting RSU
Award

RESULT
Threshold
Target
Maximum
The Farned, 50% VEST AT THE END OF THE PERFORMANCE PERIOD AND THE REMAINING 50% VEST ONE YEAR LATER

Threshold, target and maximum performance result in the NEOs earning 50%, 100% or 250% of the target number of performance-based RSUs associated with each performance level, with linear interpolation between specified levels. No performance-based RSUs under the performance-based component are earned for performance below the threshold level, and payout is capped at 250% of the target number even if performance exceeds the maximum level. In the event that the Company achieves a percentile rank based on relative TSR for the performance period of at least the 50th percentile, but its absolute TSR is negative for the performance period, the award eligible to be earned will be reduced by 25%, provided that in no event will the application of such reduction result in the eligibility to vest in an award of less than 100% of target.

#### Results of 2021 Performance-Based RSU Grants

In 2021, Messrs, Mavoides and Patten each received awards of performance-based RSUs that covered a three-year performance period that ended on December 31, 2023, with (i) 75% of the award based on our TSR relative to the TSR of a peer group specified in the 2021 performance-based RSU grant agreements and identified below (the "2021 TSR Peer Group") over the performance period, and (ii) the remaining 25% of the award based on the Compensation Committee's subjective evaluation of the officer's achievement of strategic objectives deemed relevant by the Compensation Committee during the performance period (the "2021 Performance RSUs"). Mr. Mavoides was awarded 83,369 and Mr. Patten was awarded 9,118, in each case at target, 2021 Performance RSUs.

The 2021 TSR Peer Group included the following companies: Agree Realty Corporation, EPR Properties, Four Corners Property Trust, Inc., Getty Realty Corp., National Retail Properties, Inc., Realty Income Corporation, Seritage Growth Properties, Spirit Realty Capital, Inc., STAG Industrial, Inc., and STORE Capital Corporation.

The specific requirements and corresponding award levels for the 75% of the 2021 Performance RSUs which vest based on relative TSR are contained in the table below:

Performance Level	TSR Relative to 2020 TSR Peer Group Over Performance Period	RSUs Earned as a Percentage of Target
Threshold	30th Percentile	50%
Target	50th Percentile	100%
Maximum	75th Percentile	250%

The Company's TSR during the performance period was 11.30% relative to a TSR of 6.70% at the 50th percentile and 8.60% at the 75th percentile for the 2021 TSR Peer Group, Accordingly, the Company achieved a TSR above the 75th percentile of the TSR Peer Group, resulting in the 2021 Performance RSUs being earned at 250% of Target.

With respect to the 25% of the 2021 Performance RSUs which vest based on a subjective evaluation of the officer's achievement of relevant strategic objectives, an officer may earn up to 250% of the target award, and the Compensation Committee considered the following factors with respect to Messrs. Mavoides and Patten:

## **Subjective Performance Factors**

## Overall leadership of the Company (operating performance, gross investment activity, operating efficiency and financial flexibility);

Mr. Mavoides

- Developing, growing and maintaining strong tenant relationships;
- Overall leadership with respect to executive team (management, motivation, etc.):
- Contributions to a collaborative work environment & promoting diversity; and
- Response to extraordinary macro-economic challenges, including the impact on capital markets, and ability to execute alternative strategies to maintain the Company's conservative leverage position and wellcapitalized balance sheet.
- Mr. Patten Excellence in oversight of the Company's finance, capital markets, accounting, financial reporting, treasury, risk management, ESG and human resources functions;

- Contributions to superior operating performance particularly financial flexibility, balance sheet management, capital markets execution, and accounting/reporting/compliance efficiency and effectiveness;
- Developing, growing and maintaining strong relationships with financial institutions, investors, auditors, tax advisors and other third-party service providers;
- Leadership with respect to recruiting and developing departmental talent; and
- Contributions to a collaborative and inclusive culture

In evaluating the foregoing subjective matters, the Compensation Committee also considered:

- Gross investment activity of approximately \$2.9 billion during the three years ended December 31, 2023 and the characteristics thereof;
- Growing our common dividend from an annualized rate of \$0.96 per share for the quarter ended December 31, 2020 to \$1.14 per share for the quarter ended December 31, 2023;
- Maintaining a consistent and conservative financial policy, including the Company's leverage level, as measured by the Company's net debt to annualized adjusted EBITDA*re*, which at December 31, 2023 was 4.4x (4.0x on a pro forma basis giving effect to the physical settlement for cash of the Company's unsettled forward equity sales); and
- Raising approximately \$1.4 billion in common equity during the three years ended December 31, 2023.

After careful consideration of the above factors, the Compensation Committee determined that each of Messrs. Mavoides and Patten performed at a level commensurate with a vesting level at 225% of target.

2021 Performance RSU Results. Based on the above, Messrs. Mavoides and Patten achieved the performance-based vesting of the 2021 Performance RSUs at 250% of Target for the 75% portion of the 2021 Performance RSUs based on relative TSR and at 225% of Target for the 25% portion of the 2021 Performance RSUs based on the Compensation Committee's subjective evaluation of the officer's achievement of strategic objectives deemed relevant by the Compensation Committee during the performance period. Accordingly, the number of shares earned based on performance with respect to the 2021 Performance RSUs were as follows, with one-half vesting on December 31, 2023 and the remaining half scheduled to vest on December 31, 2024:

	Number of	Number of
Name	Target Shares	Shares Earned(1)
Peter M. Mavoides	83,369	203,211
Mark E. Patten	9,118	22,225

<sup>(1)</sup> For Messrs. Mavoides and Patten, excludes 28,341 and 3,095 shares, respectively, with respect to cash dividends paid during the period the 2021 Performance RSUs were outstanding (75% of such shares allocated to the TSR based awards and the remaining 25% allocated to the subjective awards).

## 401(k) Plan

We maintain a qualified 401(k) savings plan for the benefit of our employees, including our NEOs. The 401(k) plan allows participants to contribute up to 100% of his or her pre-tax cash compensation, up to the annual maximum statutory limit allowed under Internal Revenue Service guidelines. Our 401(k) plan allows for discretionary matching of employee contributions. We make matching contributions equal to 100% of the first 6% of eligible compensation contributed by participants. Participants are always vested in both their own contributions to the plan and in our matching contributions to the plan.

#### Severance and Change in Control Arrangements

Our NEOs are eligible for severance payments and benefits in the event of an involuntary termination of employment without "cause" or for "good reason," as well as certain benefits in connection with a change in control of the Company. Our NEOs are also eligible for "double trigger" severance payments and benefits in the event of an involuntary termination of employment without "cause" or a termination of employment with "good reason" in connection with a change in control of the Company. Our equity awards are also designed to be "double trigger," so long as such awards are allowed to continue in effect following any change in control transaction on substantially equivalent terms and conditions to those applicable prior to such transaction.

For detailed information on the estimated potential payments and benefits payable to the NEOs in the event of their termination of employment, including following a change in control of the Company, see the section titled "Potential Payments Upon Termination."

## **Perquisites and Other Personal Benefits**

We do not provide our NEOs with perquisites or other personal benefits.

We do not provide tax reimbursements or any other tax payments, including excise tax "gross-ups," to any of our executive officers.

## **Other Compensation Policies**

Clawback Policy. During 2023, the Company amended its existing clawback policy to comply with recently approved rules promulgated by the NYSE and SEC under the Dodd-Frank Wall Street Reform and Consumer Protection Act. Under the Company's clawback policy, in the event of a material restatement of the Company's financial results (other than a restatement caused by a change in applicable accounting rules or interpretations), the Compensation Committee will review the incentive compensation paid to the Company's current and former executive officers to determine whether the amount of any incentive compensation actually paid or awarded to an executive officer (the "Awarded Compensation") would have been lower if it had been calculated based on such restated financial statements (the "Actual Compensation"). If it determines that the Awarded Compensation was in excess of the Actual Compensation, then the Company shall recoup such excess compensation in accordance with NYSE listing rules.

Process for Approving Long-Term Incentive Awards. The Compensation Committee approves long-term incentive awards (including time- and performance-based RSUs) on an annual basis at its meeting in February. As appropriate during the year, the Compensation Committee may approve long-term incentive awards to newly hired or promoted executives. The number of RSUs awarded to an individual is determined by a formula that divides the compensation value of the overall award by the closing market price of our common stock on the NYSE on the date prior to the date of grant.

#### **Compensation Risk Assessment**

The Company and the Compensation Committee consider many factors in making compensation decisions for our NEOs. One factor is the risk associated with our compensation programs. During the first quarter of fiscal year 2024, the Compensation Committee conducted its annual risk assessment of our compensation policies and practices covering all employees. After a review and assessment of potential risks, the Compensation Committee concluded that our compensation programs do not create risks that are reasonably likely to have a material adverse effect on the Company. The Compensation Committee took into account the following factors, among others:

- the Compensation Committee engages an independent, external compensation consultant to assist with developing the executive compensation program;
- the Compensation Committee maintains the right, in its sole discretion, to modify the compensation policies and practices at any time;
- the Compensation Committee has elected to use time-based RSUs and performance-based RSUs that provide our NEOs with a significant interest in the Company's long-term performance;
- short-term cash incentive awards are based on a number of metrics related to Company financial and operational goals;
- · our stock ownership policy requires our NEOs and directors to own meaningful levels of our stock; and
- the Company is required to recover all or a portion of any incentive compensation paid to a NEO in the event of a material restatement of the Company's financial results (other than a restatement caused by a change in applicable accounting rules or interpretations) if the amount of any incentive compensation actually paid or awarded to a NEO would have been lower if it had been calculated based on such restated financial statements.

#### **Executive and Board Stock Ownership Requirements**

We have implemented stock ownership requirements for our CEO and any other NEO to align the interests of these individuals with the interests of our stockholders. The minimum share requirement is six times base salary for our CEO and three times base salary for other NEOs. Each executive has five years from the later of the date of adoption of the ownership policy or date of appointment to an executive-level position to achieve the requirement. All vested and unvested restricted stock awards and time-based RSU awards, earned performance equity compensation subject to time vesting, and securities convertible into or exercisable or exchangeable for common stock qualify towards satisfaction of the requirement. Unearned performance equity awards and stock options do not qualify towards the requirement. As of the record date, all of our NEOs satisfy the minimum stock ownership requirements. Additionally, we generally require each of our directors that is not employed by the Company to own a number of shares of common stock with a value equal to at least five times such director's base annual cash retainer within five years of election to the Board. Our CEO, other NEOs and directors must retain (cannot sell or transfer) 50% of any stock granted as compensation until the ownership guidelines are met.

## **Compensation Committee Report**

The Compensation Committee has reviewed the disclosures in the section titled "Compensation Discussion and Analysis" contained in the Proxy Statement and has discussed such disclosures with the Company's management. Based on such review and discussion, the Compensation Committee recommended to the Board of Directors of the Company that the "Compensation Discussion and Analysis" be included in the Proxy Statement and incorporated by reference into the Company's Annual Report on Form 10-K for the year ended December 31, 2023.

This report was delivered by the Compensation Committee on March 26, 2024.

Members of the Compensation Committee

Joyce DeLucca, Chair Scott A. Estes Heather L. Neary

## **Compensation Committee Interlocks and Insider Participation**

None of our executive officers serves, or in the past has served, as a member of the board of directors or compensation committee, or other committee serving an equivalent function, of any entity that has one or more executive officers who serve as members of our Board or our Compensation Committee. None of the members of our Compensation Committee is, or has ever been, an officer or employee of the Company.

#### **Compensation Tables**

## 2023 Summary Compensation Table

The following table presents compensation paid or awarded to our NEOs with respect to the years ended December 31, 2023, 2022 and 2021 (dollar amounts in thousands):

Name and Principal Position	Year	Salary	Bonus	Stock /ards <sup>(1)(2)</sup>	Option Awards	Ince	n-Equity entive Plan pensation <sup>(3)</sup>	Con	nqualified Deferred npensation Carnings	Other ensation <sup>(4)</sup>	Total
Peter M. Mavoides	2023	\$ 700	\$	\$ 4,858	\$ —	\$	1,724	\$		\$ 20	\$7,302
President and Chief	2022	\$ 600	<b>\$</b> —	\$ 8,019	\$ —	\$	1,150	\$	_	\$ 17	\$9,786
Executive Officer (principal executive officer)	2021	\$ 600	\$—	\$ 3,953	\$ —	\$	1,325	\$	_	\$ 15	\$5,893
Mark E. Patten	2023	\$ 475	\$	\$ 822	\$ —	\$	814	\$	_	\$ 26	\$2,137
Executive Vice	2022	\$ 425	\$ <i>-</i>	\$ 645	\$ —	\$	736	\$	_	\$ 26	\$1,832
President, Chief Financial Officer (principal financial officer). Treasurer and Secretary	2021	\$ 350	\$	\$ 432	\$ —	\$	602	\$	_	\$ 9	\$1,393

Amounts reported in this column for 2021, 2022 and 2023 for time-based RSUs granted during the relevant year reflect the full grant date fair value computed in accordance with FASB ASC Topic 718. The grant date fair value of time-based RSUs was calculated based on the number of shares subject to the award multiplied by the average market price on the date of grant. Amounts reported in this column for 2021, 2022 and 2023 for performance-based RSUs granted during the relevant year reflect the grant date fair value of the 75% portion attributable to the relative TSR performance metric computed in accordance with FASB ASC Topic 718. Because the 25% subjective component is not viewed as granted under FASB ASC Topic 718 until the year in which the Compensation Committee determines achievement, there is no grant date fair value reported for such component until the year of Compensation Committee determination and a grant date fair value for such portion will be reported in the Summary Compensation Table in the year of such determination. Amounts reported in this column for 2022 and 2023 include the 25% subjective component of performance-based RSUs granted during 2019 and 2020, respectively, for which performance was determined in 2022 and 2023, respectively, and, therefore, are viewed as granted under FASB ASC Topic 718 in 2022 and 2023, respectively. The following table shows the 2023 grant date fair value of the time-based RSUs based on the highest level of performance conditions achieved and the subjective portion of performance-based RSUs granted during 2020 for which performance was determined in 2023 and therefore are viewed as granted under FASB ASC Topic 718 in 2023 (note that Mr. Patten was not eligible to receive 2020 performance-based RSUs as he joined the Company in August 2020):

		Value of 2023 Grants at Grant Date		
		Expected	Maximum	
		Level of	Level of	
	Time-	TSR	TSR	Subjective
	Based	Performance	Performance	Performance
	Vesting	Conditions	Conditions	Vesting
Name	Awards	Achieved	Achieved	Awards
Peter M. Mavoides	\$1,448	\$ 2,659	\$ 6,647	\$ 751
Mark E. Patten	\$ 290	\$ 532	\$ 1,329	N/A

<sup>(2)</sup> Amounts reported in this column for 2022 include the grant date fair value of special one-time retention AFFO CAGR performance-based RSUs granted to Mr. Mavoides, which was calculated based on the probable level of achievement of the underlying performance conditions as of the date of grant, multiplied by the average market

price on the date of grant. The performance conditions associated with the AFFO CAGR performance-based RSUs represent a range of potential outcomes, with the highest performance level representing the achievement of an AFFO CAGR that would, if achieved, be a growth rate in the high single digits, which would be consistent with our objective of aligning executive compensation with meaningful returns and value for our stockholders relative to our peers.

- (3) The amounts reported in this column for 2023 represent the annual incentive compensation received by each NEO based on 2023 performance.
- (4) The amounts reported in this column represent matching contributions to our 401(k) plan.

#### 2023 Grant of Plan-Based Awards

		Under N	ed Possible on Equity l lan Awards	Incentive		ed Future quity Incen Awards <sup>(2)</sup>		All Other Stock Awards: Number of Shares of	Grant Date Fair Value of Stock and Option
Name	Grant Date	Threshold (\$000s)	Target (\$000s)	Maximum (\$000s)	Threshold (#)	Target (#)	Maximum (#)	Stock or Units (#) <sup>(3)</sup>	Awards (\$000s) <sup>(4)</sup>
Peter M. Mavoides		\$350	\$1,050	\$1,750					
	2/14/2023							30,162	\$751
	2/17/2023				31,652	63,304	158,260		\$2,659
	2/17/2023							56,270	\$1,448
Mark E. Patten		\$238	\$594	\$831					
	2/17/2023				6,330	12,661	31,652		\$532
	2/17/2023							11,254	\$290

- Represents potential payouts under the short-term incentive program. Please see the "Non-Equity Incentive Plan Compensation" column in the 2023 Summary Compensation Table for the amount received by each NEO for 2023 and the CD&A for further information regarding the 2023 short-term incentive program.
- Represents estimated payouts under the Essential Properties Realty Trust, Inc. 2018 Incentive Plan for the TSR portion of the performance-based RSUs awarded in February 2023 for the January 1, 2023 through December 31, 2025 performance period. The "threshold" number of RSUs represents 50% of the performance RSUs granted and is the number of RSUs that would vest based on achieving the minimum TSR goal during the performance period relative to that of the 2023 TSR Peer Group. The "target" number of RSUs represents 100% of the performance RSUs granted and is the number of RSUs that would vest based on achieving the target TSR goal during the performance period relative to that of the 2023 TSR Peer Group. The "maximum" number of RSUs shown is 250% of the performance RSUs granted and is the number of RSUs that would vest based on achieving the maximum TSR goal during the performance period relative to that of the 2023 TSR Peer Group. Because the subjective component is not viewed as granted for accounting purposes until the Compensation Committee determines the achievement level, these amounts only reflect the TSR component of the performance-based RSUs granted during 2023 and the subjective component will be reflected in this table in the year of determination.
- Represents (i) the subjective portion of performance-based RSUs granted during 2020 for which performance was determined on February 14, 2023 and therefore are viewed as granted under FASB ASC Topic 718 in 2023, 50% of which vested on February 14, 2023 and 50% of which vested on December 31, 2023 and (ii) time-based RSUs granted on February 17, 2023 that vest in annual increments over a four-year period on each anniversary of January 18th, subject to the continued employment of the NEO through the applicable vesting date.
- (4) Amounts represent the grant date fair value of RSU awards reported in this table and granted during 2023, calculated in accordance with FASB ASC Topic 718. For a discussion of the assumptions used to calculate the value of all RSU awards made to NEOs, refer to Note 9 to our consolidated financial statements included in our Annual Report on Form 10-K for the year ended December 31, 2023.

#### Outstanding Equity Awards at December 31, 2023

The following table provides information about the outstanding equity-based awards held by each of our NEOs as of December 31, 2023 (dollar amounts in thousands):

Named Executive Officer	Number of Shares or Units of Stock That Have Not Vested(1)	Shares Stock	et Value of or Units of That Have Vested(2)	Equity Incentive Plan Awards: Number of Unearned Shares, Units or Other Rights That Have Not Vested <sup>(3)</sup>	Awards: Value of Units or (	Incentive Plan Market or Payout Unearned Shares, Other Rights That Not Vested(2)
Peter M. Mavoides	280,042	\$	7,158	480,642	\$	12,285
Mark E. Patten	34,223	\$	875	65,029	\$	1,662

- (1) Amounts reported in this column represent (1) RSUs granted to our NEOs on January 8, 2020 (Mr. Mavoides, 15,352 RSU), February 22, 2021 (Mr. Mavoides, 55,579 RSUs; Mr. Patten, 6,079 RSUs), February 15, 2022 (Mr. Patten, 9,693 RSUs), March 4, 2022 (Mr. Mavoides, 55,577 RSUs), and February 17, 2023 (Mr. Mavoides, 56,270 RSUs; Mr. Patten, 11,254 RSUs) which vest in one-quarter annual increments on the first, second, third and fourth anniversaries of the date of grant (for the 2020 awards) or January 18, 2021 (for the 2021 awards), January 18, 2022 (for the 2022 awards), and January 18, 2023 (for the 2023 awards) subject to the NEO's continued employment through such date, and (2) one-half of the performance RSUs, initially granted to Messrs. Mavoides and Patten on February 22, 2021, and certified for issuance by the Compensation Committee following the completion of the three-year performance period on December 31, 2023 (Mr. Mavoides, 115,776 RSUs; Mr. Patten, 12,660 RSUs), which vest on December 31, 2024, subject to the NEO's continued employment through such date, and (3) with respect to Mr. Mavoides, 34,686 RSUs granted on January 5, 2022 which vest in one-half increments on the fourth and fifth anniversaries of the date of grant, subject to Mr. Mavoides' continued employment through such date.
- (2) Market value is based on our closing share price on December 29, 2023 of \$25.56 per share.
- (3) Amounts reported in this column represent (1) performance-based RSUs at their expected vesting level granted to our NEOs on February 15, 2022 (Mr. Patten, 14,539 Target RSUs) or March 4, 2022 (Mr. Mavoides, 83,366 Target RSUs) and February 17, 2023 (Mr. Mavoides, 84,405 Target RSUs; Mr. Patten, 16,881 Target RSUs) which vest in one-half increments on December 31, 2024 and 2025 and December 31, 2025 and 2026, respectively, subject to each such NEO's continued employment through such date and (2) with respect to Mr. Mavoides, performance-based RSUs at their expected vesting level (69,372 Target RSUs) granted on January 5, 2022 which vest in one-half increments on the fourth and fifth anniversaries of the date of grant, subject to Mr. Mavoides' continued employment through such date. With respect to each award, the number of shares that will actually vest is dependent upon our performance during the applicable performance period.

## 2023 Options Exercised and Stock Vested

The following table sets forth certain information regarding the vesting of equity awards held by each NEO during 2023 (dollar amounts in thousands):

	Stock A	Stock Awards	
	Number of Shares		Value
Name	Acquired on Vesting (#)		alized on sting (\$)
Peter M. Mavoides	204,191	\$	5,171
Mark E. Patten	39,875	\$	961

## **Pension Benefits and Nonqualified Deferred Compensation**

We do not provide any retirement benefits other than the opportunity to participate in a 401(k) plan. We do not currently sponsor any qualified or non-qualified defined benefit plans, any non-qualified defined contribution plans or any deferred compensation plans.

#### **Employment Agreements**

On January 1, 2022, we entered into an amended and restated employment with Mr. Mavoides. The amended and restated employment agreement for Mr. Mavoides has an initial five-year term, with automatic one-year renewals unless notice of non-renewal is provided by either party. The amended and restated employment agreement includes non-competition and non-solicitation provisions that generally end one year after the executive's termination of employment. On July 7, 2020, we entered into an employment agreement with Mr. Patten. The employment agreement for Mr. Patten has an initial four-year term, with automatic one-year renewals unless notice of non-renewal is provided by either party. The employment agreement includes non-competition and non-solicitation provisions that generally end one year after the executive's termination of employment.

The employment agreements for Messrs. Mavoides and Patten provide for severance benefits upon a qualifying termination of employment. None of the employment agreements provides for payments or benefits solely upon the occurrence of a change in control.

Under the employment agreement in effect as of December 31, 2023 with Mr. Mavoides, if Mr. Mavoides' employment is terminated by us without "cause" (as defined in the agreement) or by Mr. Mavoides for "good reason" (as defined in the agreement), and subject to Mr. Mavoides' execution and non-revocation of a general release of claims,, Mr. Mavoides would become entitled to receive: (i) accrued benefits; (ii) an amount equal to two times the sum of (x) his Base Salary plus (y) the average annual performance bonus actually paid to him for the three years prior to the year in which the date of termination occurs; provided, however, that if the date of termination occurs during the 24 months following a Change in Control (as defined in the agreement) (the "CIC Period"), an amount equal to three times the sum of (x) his Base Salary plus (y) the target annual performance bonus for the year in which the date of termination occurred, payable in equal installments over 24 months (or over 36 months if the termination occurs during the CIC Period); (iii) a pro rata annual performance bonus, based on actual performance and prorated for the portion of the fiscal year Mr. Mavoides was employed prior to the date of termination; (iv) up to 18 months of continued health care coverage; and (v) the vesting of any outstanding awards granted under any equity plans, with such awards to be payable within 60 days following the date of termination.

Under the employment agreement in effect as of December 31, 2023 with Mr. Patten, if Mr. Patten's employment is terminated by us without "cause" (as defined in the agreement) or by Mr. Patten for "good reason" (as defined in the agreements), and subject to Mr. Patten's execution and non-revocation of a general release of claims, Mr. Patten would become entitled to receive: (i) any annual performance bonus awarded for the year prior to termination, to the extent unpaid; (ii) continued payments equal to 12 months of base salary; (iii) monthly reimbursement for 12 months of COBRA premiums; and (iv) for terminations of employment occurring after March 31 in a given year, a pro rata bonus for the year of termination based on actual performance, provided that the Company is on plan with respect to the budget approved by the Board for such year and the Compensation Committee approves the payment of such bonus. In the event of Mr. Patten's termination of employment due to death or disability, Mr. Patten or his beneficiary, as applicable, would be entitled to receive: (i) any annual performance bonus awarded for the year prior to termination, to the extent unpaid; (ii) a pro rata bonus for the year of termination; and (iii) monthly reimbursement for 12 months of COBRA premiums. In the event of the non-renewal of the employment agreement, Mr. Patten would be entitled to receive any unpaid annual performance bonus awarded for the year prior to termination.

## Types of Compensation Payable upon Termination of Employment

The table below reflects the treatment of equity in the event of a termination of the executive's employment as of December 31, 2023 under the various circumstances described:

Termination Scenario	Time-Based Restricted Stock Units	Performance-Based Restricted Stock Units
Death or Disability	Accelerated vesting of unvested RSUs.	Accelerated vesting of unvested RSUs based on
		performance through the date of termination.
Without "Cause"(1)	Accelerated vesting of unvested RSUs.	Accelerated vesting of unvested RSUs based on
		performance through the date of termination.
Termination without	Accelerated vesting of unvested RSUs.	Accelerated vesting of unvested RSUs based on
Cause or due to Good		performance through the date of termination, provided, if
Reason In Connection		the termination occurs within the first year of the
with a Change in Control		performance period, then vesting will be based on target.

<sup>(1)</sup> Per Mr. Mavoides' employment agreement, he is also eligible for equity vesting in the event his employment is terminated due to good reason.

## **Potential Payments upon Termination**

The following table shows the estimated potential payments that would have been payable to each of our NEOs if a termination without cause or resignation for good reason, or a change in control of the Company, as applicable, had occurred on December 31, 2023 (dollar amounts in thousands).

<u>Name</u>	Benefit	Termination without Cause or Death or Resignation Disability for Good Benefit (\$) Reason (\$)		without Cause or Death or Resignatio Disability for Good Benefit (S) Reason (S		Termination in Connection with a Change in Control (\$)
Peter M. Mavoides	Cash Severance	\$ 1,724	\$ 5,108	\$ 7,272		
	Accelerated Vesting of RSUs	19,450	19,450	16,213		
	Health Benefits	34	52	52		
	Total	\$21,208	\$ 24,610	\$ 23,537		
Mark E. Patten	Cash Severance	\$ 814	\$ 1,289	\$ —		
	Accelerated Vesting of RSUs	2,538	2,538	_		
	Health Benefits	22	22			
	Total	\$ 3,374	\$ 3,849	\$		

## **CEO Pay Ratio**

As required by Section 953(b) of the Dodd-Frank Act and Item 402(u) of Regulation S-K, we are providing the following information about the relationship of the median annual total compensation of our employees (excluding Mr. Mavoides, our President and Chief Executive Officer) and the annual total compensation of Mr. Mavoides. The pay ratio included in this information is a reasonable estimate calculated in a manner consistent with Item 402(u) of Regulation S-K.

For 2023, our last completed fiscal year:

- the median of the annual total compensation as calculated in accordance with the Summary Compensation Table rules, of all employees of our Company (other than our President and Chief Executive Officer) was \$147,000; and
- the annual total compensation of Mr. Mavoides, as reported above in the 2023 Summary Compensation Table, was \$7,302,000.

Based on this information, for 2023, the ratio of the annual total compensation of Mr. Mavoides, our President and Chief Executive Officer, to the median of the annual total compensation of all employees was 50 to 1.

To identify the median of the annual total compensation of all our employees, as well as to determine the annual total compensation of our median employee, we took the following steps:

- We determined that, as of December 31, 2023, our employee population (excluding our Chief Executive Officer) consisted of 39 employees, all of whom were full-time employees located in the United States. We selected December 31, 2023 as the date upon which we would identify the "median employee" because it enabled us to make such identification in a reasonably efficient and economical manner.
- To identify the "median employee" from our employee population, we compared the amount of base salary of our employees as reflected in our payroll records and included as part of the total compensation reported to the Internal Revenue Service on Form W-2 and annual bonus, if any, for 2023. In making this determination, we annualized the compensation of 12 full-time employees who were hired after January 1, 2023 but did not work for us for the entire year. We identified our median employee using this compensation measure, which was consistently applied to all our employees included in the calculation. Since all of our employees are located in the United States, as is our Chief Executive Officer, we did not make any cost-of-living adjustments in identifying the "median employee."
- Once we identified our median employee, we combined all of the elements of such employee's compensation for 2023 in accordance with the requirements of Item 402(c)(2)(x) of Regulation S-K, resulting in annual total compensation of \$147,000.

Given the different methodologies that various public companies use to determine an estimate of their pay ratio, the estimated ratio reported above should not be used as a basis for comparison between companies.

Table of Contents		

#### **Pay Versus Performance**

The following table provides historical total summary compensation and compensation actually paid ("CAP") for our principal executive officer ("PEO") and other NEOs as an average and provides historical information regarding our performance (dollar amounts in thousands):

Value of Initial Fixed

									\$1 Investment	.00 Basec	d on:(4)		
Year <sup>(1)</sup>	Cor	ummary npensation Table Total for PEO <sup>(2)</sup>	Act	npensation tually Paid o PEO <sup>(3)</sup>	Su Con Ta N	Average ummary upensation ble Total for on-PEO NEOs	Con Act to I	Average npensation ually Paid Non-PEO NEOs <sup>(3)</sup>	Total areholder Return	Sh	er Group Total areholder Return <sup>(5)</sup>	Net Income	AFFO Per Share <sup>(6)</sup>
2023	\$	7,302	\$	13,326	\$	2,137	\$	2,678	\$ 124.30	\$	98.65	\$191,415	\$ 1.65
2022	\$	9,786	\$	8,111	\$	1,742	\$	1,129	\$ 108.93	\$	91.27	\$134,742	\$ 1.53
2021	\$	5,893	\$	11,738	\$	1,769	\$	3,285	\$ 126.97	\$	126.41	\$ 96,211	\$ 1.34
2020	\$	2,779	\$	1,281	\$	1,693	\$	822	\$ 90.42	\$	90.80	\$ 42,528	\$ 1.11

- (1) Mr. Mavoides has served as the PEO for the entirety of the years presented and our other NEOs for the applicable years were as follows:
  - 2023: Mark E. Patten.
  - 2022 and 2021: Gregg A. Seibert and Mark E. Patten. Mr. Seibert retired as our Executive Vice President and Chief Operating
    Officer in June 2022.
  - 2020: Gregg A. Seibert; Mark E. Patten; Anthony K. Dobkin (interim Chief Financial Officer through August 2020); and Hilary P. Hai (Chief Financial Officer through March 2020).
- (2) Amounts reported in this column represent (i) the total compensation reported in the Summary Compensation Table for the applicable year in the case of Mr. Mavoides and (ii) the average of the total compensation reported in the Summary Compensation Table for the applicable year for our other NEOs reported for the applicable year other than the PEO for such years.
- (3) To calculate CAP, adjustments were made to the amounts reported in the Summary Compensation Table for the applicable year. A reconciliation of the adjustments for Mr. Mavoides and for the average of the other NEOs is set forth following the footnotes to this table.
- (4) Pursuant to rules of the SEC, the comparison assumes \$100 was invested on December 31, 2019. Historic stock price performance is not necessarily indicative of future stock price performance.
- (5) The TSR peer group consists of the companies in the FTSE NAREIT All Equity REITs index, an independently prepared index that includes U.S. equity REITs.
- (6) As noted in the Compensation Discussion and Analysis section above titled "Corporate Metrics, Weightings and Results," for 2023, the Compensation Committee determined that AFFO Per Share continues to be viewed as a core driver of the Company's performance and stockholder value creation and, accordingly, was utilized as a key performance metric for the annual performance-based cash bonus awards. AFFO Per Share is a non-GAAP financial measure. See Annex A for a reconciliation of non-GAAP financial measures to the most directly comparable financial measures calculated in accordance with GAAP.

#### **Compensation Actually Paid Adjustments**

The following table provides a reconciliation of (A) total compensation from the summary compensation table in the applicable year for our PEO or average for our other NEOs to (B) total CAP to our PEO or average CAP to our other NEOs (dollar amounts in thousands):

Year	Con	ummary npensation Table Total <sup>(1)</sup>	Grant Date Fair Value of Stock Awards Granted in Fiscal Year <sup>(2)</sup>	Fa ar Yea Our U A Gr	pLUS  ir Value t Fiscal rr-End of tstanding and nvested Stock twards anted in Fiscal Year(3)	C F: Ou U	PLUS MINUS)  hange in air Value of of otstanding and Juvested Stock Awards ranted in ior Fiscal Years(4)	Fair Value at Vesting of Stock Awards Granted in Fiscal Year That Vested During Fiscal Year <sup>(5)</sup>	(M Cl Fa V I G in Y Co S I	PLUS MINUS) hange in air Value as of Vesting Date of Stock Awards Granted on Prior ears for Which pplicable Vesting onditions were atisfied During Fiscal Year(6)	Fain as o F Yea of Av Gr in Fai M App Ve Con Dr	INUS) r Value f Prior iscal ur-End Stock vards anted Prior iscal cars fhat iled to deet dicable seting ditions uring iscal ear(*)	Va Divi Other Paid or Awa Otl Refl Fair	alue of dends or Earnings on Stock Option trds Not herwise lected in Value or Total ensation <sup>(8)</sup>	EQUALS
Peter M. Mavoides (PEO	_														
2023	\$	7,302	\$(4,858)	\$	5,297	\$	3,834	\$ —	\$	1,574	\$	_	\$	177	\$13,326
2022	\$	9,786	\$(8,019)	\$	8,022	\$	(1,313)	\$ —	\$	(501)	\$	_	\$	136	\$ 8,111
2021	\$	5,893	\$(3,953)	\$	5,700	\$	2,159	\$ —	\$	1,827	\$	_	\$	112	\$11,738
2020	\$	2,779	\$(1,765)	\$	1,801	\$	(831)	\$ —	\$	(864)	\$	_	\$	161	\$ 1,281
Other NEOs (Average) <sup>(9)</sup>															
2023	\$	2,137	\$ (822)	\$	1,059	\$	113	\$ —	\$	150	\$	_	\$	41	\$ 2,678
2022	\$	1,742	\$ (907)	\$	689	\$	(231)	\$ —	\$	(199)	\$		\$	35	\$ 1,129
2021	\$	1,769	\$ (710)	\$	1,024	\$	559	\$ —	\$	581	\$	_	\$	62	\$ 3,285
2020	\$	1,693	\$(1,246)	\$	1,176	\$	(229)	\$ 5	\$	(638)	\$		\$	61	\$ 822

<sup>(1)</sup> Represents Total Compensation as reported in the Summary Compensation Table for the indicated fiscal year. With respect to the other NEOs, amounts shown represent averages.

Represents the grant date fair value of the stock awards granted during the indicated fiscal year, computed in accordance with the methodology used for financial reporting purposes.

Represents the fair value as of the indicated fiscal year-end of the outstanding and unvested stock awards granted during such fiscal year, computed in accordance with the methodology used for financial reporting purposes.

Represents the change in fair value during the indicated fiscal year of each stock award that was granted in a prior fiscal year and that remained outstanding and unvested as of the last day of the indicated fiscal year, computed in accordance with the methodology used for financial reporting purposes and, for awards subject to performance-based vesting conditions, based on the probable outcome of such performance-based vesting conditions as of the last day of the fiscal year.

<sup>(5)</sup> Represents the fair value at vesting of the stock awards that were granted and vested during the indicated fiscal year, computed in accordance with the methodology used for financial reporting purposes.

<sup>(6)</sup> Represents the change in fair value, measured from the prior fiscal year-end to the vesting date, of each stock award that was granted in a prior fiscal year and which vested during the indicated fiscal year, computed in accordance with the methodology used for financial reporting purposes.

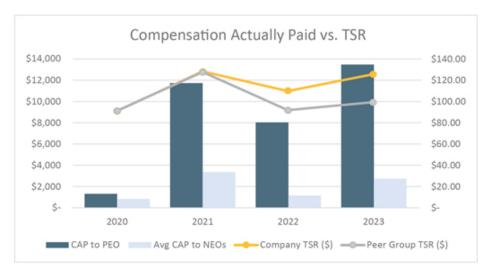
Represents the fair value as of the last day of the prior fiscal year of the stock awards that were granted in a prior fiscal year and which failed to meet the applicable vesting conditions in the indicated fiscal year, computed in accordance with the methodology used for financial reporting purposes.

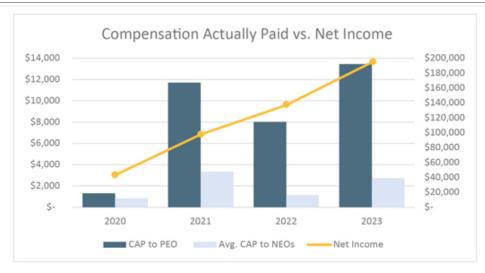
- (8) Represents cash dividends paid with respect to time-based RSA and RSU awards. The number of shares subject to a performance-based RSU increases for dividends paid by the Company and are reflected in the other columns to this table.
- 9) See footnote 1 in the Pay Versus Performance table above for the NEOs included in the average for each year.

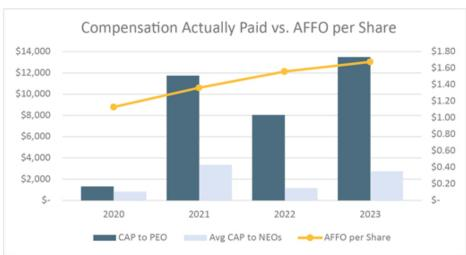
#### **Relationship Between Pay and Performance**

We believe the CAP in each of the years reported above and over the four-year cumulative period are reflective of the Compensation Committee's emphasis on "pay-for-performance" as the CAP fluctuated year-over-year, primarily due to the result of our stock performance and our varying levels of achievement against pre-established performance goals. The "Compensation Discussion and Analysis" section above describes in greater detail the Compensation Committee's emphasis on "pay-for-performance" and how our executive compensation program is designed to link executive compensation with the achievement of our financial objectives as well as stockholder value creation.

The graphs below compare the CAP for our PEO and the average CAP for our other NEOs with (i) our cumulative TSR and the TSR of the FTSE NAREIT All Equity REITs index, an independently prepared index that includes U.S. equity REITs, (ii) our net income and (iii) our AFFO per share, in each case for the years ended December 31, 2023, 2022, 2021 and 2020. TSR amounts assume an initial fixed investment of \$100 on December 31, 2019 and that all dividends, if any, were reinvested. (Dollar amounts in thousands, except per share amounts.)







## Most Important Financial Performance Measures to Link Company Performance to CAP

The following is a list of financial performance measures, which in our assessment represent the most important financial performance measures used by the Company to link CAP to the NEOs for 2023. Please see the Compensation Discussion and Analysis above for a further description of these metrics and how they are used in the Company's executive compensation program:

- AFFO per Share
- · Gross Investments
- Recurring Cash G&A Expense
- Same Store Rent Growth
- Net Debt to Annualized Adjusted EBITDAre
- Relative TSR

## Securities Authorized for Issuance Under Equity Compensation Plans

The following table sets forth certain information regarding the 2023 Incentive Plan as of December 31, 2023:

	(a) Number of Securities to be Issued Upon Exercise of Outstanding Options, Warrants and Rights	(b) Weighted-Average Exercise Price of Outstanding Options, Warrants and Rights	(c) Number of Securities Remaining Available for Future Issuances Under Equity Compensation Plans Excluding Securities Reflected in Column (a)
Equity compensation			
plans approved by			
stockholders	<del>_</del>	N/A	4,365,504
Equity compensation			
plans not approved by			
stockholders	_	N/A	_
Total		N/A	4,365,504

#### **AUDIT MATTERS**

#### Report of the Audit Committee

In connection with its function to oversee and monitor the Company's financial reporting process, the Audit Committee has (1) reviewed and discussed with management the Company's audited financial statements as of and for the year ended December 31, 2023; (2) discussed with Grant Thornton, the independent registered public accounting firm for the Company, the matters required to be discussed by the applicable requirements of the Public Company Accounting Oversight Board and the Securities and Exchange Commission (the "SEC"); (3) received the written disclosures and the letter from Grant Thornton required by the applicable requirements of the Public Company Accounting Oversight Board regarding the independent accountant's communications with the Audit Committee concerning independence; and (4) has discussed with Grant Thornton its independence, and considered whether the provision of non-audit services to the Company was compatible with such independence. Based on the reviews and discussions referred to above, the Audit Committee recommended to the Board that the audited financial statements for the year ended December 31, 2023 be included in the Company's Annual Report on Form 10-K for the year ended December 31, 2023 for filing with the SEC.

This report was delivered by the Audit Committee on February 13, 2024.

Members of the Audit Committee

Janaki Sivanesan, Chair Scott A. Estes Lawrence J. Minich

## Proposal No. 3—Ratification of Appointment of Auditors

Grant Thornton was the Company's independent registered public accounting firm for the year ended December 31, 2023. Stockholders are asked to ratify the appointment of Grant Thornton as the Company's independent registered public accounting firm for the year ending December 31, 2024 at the Annual Meeting. Representatives of Grant Thornton are expected to be present (virtually) at the Annual Meeting, will have an opportunity to make a statement if they desire to do so and are expected to be available to respond to appropriate questions from stockholders.

#### **Accounting Fees and Services**

The following table sets forth the aggregate fees billed to us by Grant Thornton and E&Y for professional services rendered in 2023 and 2022.

<u>(\$000s)</u>	2023	2022
Audit Fees(1)	\$1,008	\$ 988
Audit-Related Fees	_	_
Tax Fees <sup>(2)</sup>	412	486
All Other Fees		
Total	\$1,420	\$1,474

<sup>(1)</sup> Audit fees consist of fees incurred in connection with the audit of our annual financial statements, as well as services related to SEC matters, including review of registration statements filed with the SEC and related comfort letters and consents, and other services.

<sup>(2)</sup> Tax fees consist of fees for professional services rendered by Grant Thornton for tax compliance, tax advice and tax planning.

The charter of the Audit Committee provides that the Audit Committee is responsible for the appointment, compensation and oversight of our independent auditor and must pre-approve all audit, audit-related and non-audit services to be provided by our independent auditor, other than certain de minimis non-audit services. All non-audit services were reviewed by the Audit Committee, and the Audit Committee concluded that the provision of such services by Grant Thornton was compatible with the maintenance of that firm's independence in the conduct of its auditing function. The Audit Committee may form and delegate authority to grant pre-approvals of audit and permitted non-audit and tax services to subcommittees consisting of one or more members when it deems appropriate, provided that decisions of such subcommittee to grant pre-approvals and take any other actions shall be presented to the full Audit Committee at its next scheduled meeting. In its review of these services and related fees and terms, the Audit Committee considers, among other things, the possible effect of the performance of such services on the independence of our independent registered public accounting firm.

None of the services described above were approved pursuant to the de minimis exception provided in Rule 2-01(c)(7)(i)(C) of Regulation S-X promulgated by the SEC.

#### **Vote Required**

Approval of the ratification of the appointment of Grant Thornton as the Company's independent registered public accounting firm for the year ending December 31, 2024 requires the affirmative vote of a majority of the votes cast on the matter at the Annual Meeting. If the appointment of Grant Thornton is ratified, the Audit Committee, in its sole discretion, may change the appointment at any time during the year if it determines that such a change would be in the best interests of the Company. Conversely, if stockholders do not ratify the appointment, the Audit Committee may investigate the reasons for stockholder rejection and may consider whether to retain Grant Thornton or to appoint another independent registered public accounting firm.

#### **Board Recommendation**

The Board unanimously recommends that you vote "FOR" the ratification of the appointment of Grant Thornton as the Company's independent registered public accounting firm for the year ending December 31, 2024.

## BENEFICIAL OWNERSHIP OF COMMON STOCK BY CERTAIN BENEFICIAL OWNERS AND MANAGEMENT

The following table sets forth certain information regarding the beneficial ownership of shares of our common stock, including shares of our common stock into which units ("OP Units") of partnership interest in our operating partnership, Essential Properties, L.P., are exchangeable, as of March 22, 2024, unless otherwise indicated in the footnotes to the table below, for (1) each person who is the beneficial owner of 5% or more of our outstanding common stock, (2) each of our directors and NEOs and (3) all of our directors and executive officers as a group. Each person named in the table has sole voting and investment power with respect to all of the shares of our common stock shown as beneficially owned by such person, except as otherwise set forth in the notes to the table.

The SEC has defined "beneficial ownership" of a security to mean the possession, directly or indirectly, of voting power and/or investment power over such security. A stockholder is also deemed to be, as of any date, the beneficial owner of all securities that such stockholder has the right to acquire within 60 days after that date through (1) the exercise of any option, warrant or right, (2) the conversion of a security, (3) the power to revoke a trust, discretionary account or similar arrangement or (4) the automatic termination of a trust, discretionary account or similar arrangement. In computing the number of shares beneficially owned by a person and the percentage ownership of that person, shares of our common stock subject to options or other rights (as set forth above) held by that person that are exercisable as of the date hereof or will become exercisable within 60 days thereafter, are deemed outstanding, while such shares are not deemed outstanding for purposes of computing percentage ownership of any other person.

Unless otherwise indicated, the address of each named person is c/o Essential Properties Realty Trust, Inc., 902 Carnegie Center Boulevard, Suite 520, Princeton, New Jersey 08540. No shares beneficially owned by any executive officer or director have been pledged as security, except for securities held in accounts that may, from time to time, utilize margin borrowing secured by the securities held in such accounts.

Name of Beneficial Owner	Number of Shares and OP Units Beneficially Owned	Percentage of All Shares <sup>(1)</sup>
Greater than 5% Stockholders:	Owned	All Shares(1)
BlackRock, Inc.(2)	30,368,064	17.93%
The Vanguard Group <sup>(3)</sup>	24,317,310	14.36%
State Street Corporation <sup>(4)</sup>	9,994,501	5.90%
Wellington Management Group LLP <sup>(5)</sup>	9,270,453	5.47%
Directors and Named Executive Officers:		
Joyce DeLucca	25,154	*
Scott A. Estes	95,154	*
Peter M. Mavoides <sup>(6)</sup>	808,514	*
Lawrence J. Minich	20,357	*
Heather L. Neary	19,457	*
Stephen D. Sautel	272,492	*
Janaki Sivanesan	17,857	*
Mark E. Patten	108,236	*
All executive officers and directors as a group (8 persons)	1,367,221	*

<sup>\*</sup> Represents less than 1%.

<sup>(1)</sup> Assumes 169,399,203 shares of our common stock and, in the case of holders of OP Units, the number of OP Units they hold are outstanding as of March 22, 2024 and that such units have been exchanged for common stock on a one-for-one basis.

- Based upon information contained in a Schedule 13G filed on January 19, 2024, as of December 31, 2023, BlackRock, Inc. had sole voting power over 29,130,119 shares, sole dispositive power over 30,368,064 shares and no shared voting or shared dispositive power with respect to any of the reported shares. The address of BlackRock, Inc. is 50 Hudson Yards, New York, NY 10001.
- (3) Based upon information contained in a Schedule 13G/A filed on February 13, 2024, as of December 31, 2023, The Vanguard Group had shared voting power over 248,990 shares, sole dispositive power over 23,905,685 shares, shared dispositive power over 411,625 shares and no sole voting power with respect to any of the reported shares. The address of The Vanguard Group is 100 Vanguard Blvd., Malvern, PA 19355.
- (4) Based upon information contained in a Schedule 13G filed on January 30, 2024, as of December 31, 2023, State Street Corporation had shared voting power over 7,961,959 shares, shared dispositive power over 9,978,201 shares and no sole voting or sole dispositive power with respect to any of the reported shares. The address of State Street Corporation is State Street Financial Center, 1 Congress Street, Suite 1, Boston, MA 02114-2016.
- (5) Based upon information contained in a Schedule 13G filed on February 8, 2024, as of December 31, 2023, Wellington Management Group LLP had shared voting power over 7,831,608 shares, shared dispositive power over 9,270,453 shares and no sole voting or sole dispositive power with respect to any of the reported shares. The address of Wellington Management Group LLP is c/o Wellington Management Company LLP, 280 Congress Street, Boston, MA 02210.
- (6) This amount includes 244,422 OP Units held by The Susan Mavoides Descendants Trust dated December 4, 2023, for which Mr. Mavoides serves as trustee, and excludes 244,423 OP Units held by The Peter Mavoides Family Trust dated December 4, 2023, for which Mr. Mavoides' spouse serves as trustee.

#### **Delinquent Section 16(a) Reports**

Section 16(a) of the Exchange Act requires the Company's officers and directors, and persons who own more than 10% of the Company's common stock, to file reports of ownership and changes in ownership with the SEC. Directors, officers and greater than 10% stockholders are required by regulation to furnish the Company with copies of all Section 16(a) forms they file. Based solely on a review of the copies of such forms furnished to the Company, or written representations from its officers and directors, the Company believes that during the year ended December 31, 2023, the Company's directors, officers and greater than 10% stockholders satisfied the reporting requirements promulgated under Section 16(a) of the Exchange Act, with the exception of the following: one late Form 4 filing for each of Messrs. Bossidy, Estes, Minich and Sautel and Mses. DeLucca, Neary and Sivanesan, each of which covered one transaction.

#### ABOUT THE PROXY MATERIALS AND ANNUAL MEETING

## Why am I receiving these materials?

Essential Properties Realty Trust, Inc., a Maryland corporation (together with its subsidiaries, the "Company," "we," "us" or "our"), has delivered these materials to you in connection with the solicitation of proxies by its Board of Directors (the "Board") for exercise at the 2024 Annual Meeting of Stockholders (the "Annual Meeting"), which will take place on Monday, May 13, 2024, at 10:00 a.m., Eastern Time, in a virtual meeting format only. This Proxy Statement describes the matters on which you, as a stockholder, are entitled to vote and provides the information that you need to make an informed decision on these matters.

## What is included in the proxy materials?

The proxy materials include:

- The Notice of Annual Meeting;
- This Proxy Statement for the Annual Meeting; and
- Our Annual Report on Form 10-K for the year ended December 31, 2023 (the "Annual Report").

The proxy materials also include a proxy card or a voting instruction form for voting at the Annual Meeting.

#### What am I voting on?

At the Annual Meeting, you will be entitled to consider and vote on:

- The election of seven (7) individuals to the Company's Board, each to serve until the 2025 Annual Meeting of Stockholders and until their respective successors are duly elected and qualify (Proposal No. 1);
- An advisory vote approving the compensation of the Company's named executive officers, as more particularly described herein (Proposal No. 2); and
- The ratification of the appointment of Grant Thornton LLP as the Company's independent registered public accounting firm for the year ending December 31, 2024 (Proposal No. 3).

## What are the Board's recommendations?

The Board unanimously recommends you vote:

- "FOR" the election of each of the seven (7) nominees named in this Proxy Statement as directors of the Company (Proposal No. 1);
- "FOR" approval of the advisory resolution regarding compensation of the Company's named executive officers, as more particularly described herein (Proposal No. 2);
- "FOR" the ratification of the appointment of Grant Thornton LLP as the Company's independent registered public accounting firm for the year ending December 31, 2024 (Proposal No. 3).

# If I share an address with another stockholder and we received only one paper copy of the proxy materials, how may I obtain an additional copy of the proxy materials?

In addition to furnishing proxy materials electronically, we take advantage of the Securities and Exchange Commission's (the "SEC") "householding" rules to reduce the delivery cost of materials. Under such rules, only one Notice of Internet Availability of Proxy Materials or, if you have requested paper copies, only one set of proxy materials is delivered to multiple stockholders sharing an address unless we have received contrary instructions from one or more of the stockholders. If you are a stockholder sharing an address and wish to receive

a separate Notice of Internet Availability of Proxy Materials or copy of the proxy materials, you may so request by contacting:

Essential Properties Realty Trust, Inc.
Attention: Mark E. Patten
Executive Vice President, Chief Financial Officer, Treasurer and Secretary
902 Carnegie Center Boulevard, Suite 520
Princeton, New Jersey 08540
(609) 436-0619

Stockholders who hold shares in "street name" (as described below) may contact their broker, bank or other similar nominee to request information about householding.

## How can I get electronic access to the proxy materials?

Our proxy materials are available on the internet at <a href="http://www.proxydocs.com/EPRT">http://www.proxydocs.com/EPRT</a> and on our investor relations website at <a href="http://investors.essentialproperties.com">http://investors.essentialproperties.com</a>.

## Who is entitled to vote at the meeting?

Holders of record of our common stock at the close of business on March 22, 2024, the record date for the Annual Meeting (the "Record Date"), are entitled to receive notice of the Annual Meeting and to vote their shares of common stock held on that date at the Annual Meeting or any postponements or adjournments of the Annual Meeting. On the Record Date, 169,399,203 shares of common stock of the Company were outstanding and entitled to vote at the Annual Meeting.

## How can I attend and participate in the Annual Meeting?

The Annual Meeting will be conducted via a live webcast, simultaneously allowing for greater participation and the opportunity to participate in the live, online meeting from any location convenient for you. We are committed to ensuring that our stockholders have substantially the same opportunities to participate in the virtual Annual Meeting as they would at an in-person meeting. In order to be admitted to, and vote at, the Annual Meeting, you must register with the control number found on your proxy card or voting instruction form at www.proxydocs.com/EPRT on or before 5:00 p.m., Eastern Time, on Sunday, May 12, 2024. After completion of your registration by the registration deadline, further instructions, including a unique link to access the Annual Meeting and vote during the meeting, will be emailed to you. If you are not a stockholder of the Company as of the Record Date or hold a valid proxy from a stockholder of the Company as of the Record Date, or were not an invited guest by the Company, you will not be permitted to register for, or attend, or ask questions to be answered at, the Annual Meeting.

Stockholders will have substantially the same opportunities to participate in our virtual Annual Meeting as they would have in an in-person meeting. Stockholders in attendance at the virtual Annual Meeting will have the opportunity to submit questions during the Annual Meeting until the time we indicate that the question-and-answer session is concluded. Questions that comply with the Annual Meeting's rules of conduct and that are pertinent to the purpose of the Annual Meeting will be answered during the meeting, subject to time constraints. We may address substantially similar questions, or questions that relate to the same topic, in a single response. Stockholders will be able to review the rules of conduct and other meeting materials at the link provided in your registration confirmation e-mail. We encourage you to submit your questions before or during the formal business portion of the meeting and our prepared statements, in advance of the question-and-answer session, in order to ensure that there is adequate time to address questions in an orderly manner. Please note that stockholders will need their control number, which appears on their Notice of Internet Availability of Proxy Materials, the proxy card (printed in the box and marked by the arrow), and the instructions that accompanied the proxy materials in order to access these sites and ask questions prior to or at the Annual Meeting.

## What if I am having technical difficulties or want additional information?

We will have technicians ready to assist you with any technical difficulties you may have accessing the Annual Meeting. If you encounter any difficulties accessing the virtual-only Annual Meeting platform, including any difficulties voting or submitting questions, you may call the technical support number that will be included in your registration confirmation email and posted on the Virtual Annual Meeting login page.

#### What is the difference between a stockholder of record and a beneficial owner of shares held in street name?

Stockholder of Record. If your shares are registered directly in your name with our transfer agent, Computershare Trust Company, N.A., you are considered the stockholder of record with respect to those shares, and the proxy materials were sent directly to you.

Beneficial Owner of Shares Held in Street Name. If your shares are held in an account at a broker, bank or other nominee, then you are the beneficial owner of those shares held in "street name," and the proxy materials were forwarded to you by your broker, bank or other nominee who is considered the stockholder of record with respect to those shares. As a beneficial owner, you have the right to instruct your broker, bank or other nominee on how to vote the shares held in your account. Those instructions are contained in a "voting instruction form."

## How do I vote or authorize a proxy to vote on my behalf?

Voting by Proxy for Shares Held by a Stockholder of Record. If your shares are held in your own name as a holder of record with our transfer agent, Computershare Trust Company, N.A., you may instruct the proxy holders named in the accompanying proxy card on how to vote your shares of common stock in one of the following ways:

- By Internet. You may vote by proxy over the internet by visiting http://www.proxypush.com/EPRT and following the instructions provided with the proxy card.
- By Telephone. You may vote by proxy by calling the toll-free number found on the proxy card.
- By Mail. You may vote by proxy by signing, dating and mailing the proxy card in the prepaid enclosed envelope.

Voting by Proxy for Beneficial Owners of Shares Held in Street Name. If your shares are held in street name by a broker, bank or other nominee, you may instruct such organization on how to vote your shares of common stock in one of the following ways:

- By Internet. You may vote by proxy over the internet by following the instructions provided in the voting instruction form you received from the organization holding your shares.
- By Telephone. You may vote by proxy by calling the toll-free number found on the voting instruction form you received from the organization holding your shares.
- By Mail. You may vote by proxy by filling out the voting instruction form you received from the organization that holds your shares and sending it back in the envelope provided.

## What constitutes a quorum?

The presence at the Annual Meeting virtually or by proxy of stockholders entitled to cast a majority of all the votes entitled to be cast on any matter at the Annual Meeting will establish a quorum. If a quorum is established, each holder of common stock will be entitled to one vote on each director to be elected at the Annual Meeting and each other matter to be voted on at the Annual Meeting for each issued and outstanding share of common stock owned as of the close of business on the Record Date. Proxies received but marked as abstentions and "broker non-votes" will be included in the calculation of the number of stockholders considered to be present at the meeting and will be counted for quorum purposes.

### How are proxies exercised?

All shares represented by valid proxies received prior to the Annual Meeting will be voted and, where a stockholder specifies by means of the proxy a choice with respect to any matter to be acted upon, the shares will be voted in accordance with the stockholder's instructions.

### What happens if I do not give specific voting instructions?

Stockholders of Record. If you are a stockholder of record and you sign and return a proxy card without giving specific voting instructions, then the proxy holders will vote your shares in the manner recommended by the Board on all matters presented in this Proxy Statement and as the proxy holders may determine in their discretion with respect to any other matters properly presented for a vote at the Annual Meeting or any postponement or adjournment thereof.

Beneficial Owners of Shares Held in Street Name. If you are a beneficial owner of shares held in street name and do not provide the broker, bank or other nominee that holds your shares with specific voting instructions, under the rules of the New York Stock Exchange ("NYSE"), the broker, bank or other nominee that holds your shares may generally vote on routine matters but cannot vote on non-routine matters. If the broker, bank or other nominee that holds your shares does not receive instructions from you on how to vote your shares on a non-routine matter, the broker, bank or other nominee that holds your shares will inform the inspector of election that it does not have the authority to vote on this matter with respect to your shares. This is generally referred to as a "broker non-vote."

#### Which ballot measures are considered "routine" or "non-routine"?

The ratification of the appointment of Grant Thornton LLP as the Company's independent registered public accounting firm for the year ending December 31, 2024 (Proposal No. 3) is a matter considered routine under applicable rules. A broker, bank or other nominee may generally vote on routine matters, and therefore no broker non-votes are expected to exist in connection with Proposal No. 3.

The election of directors (Proposal No. 1) and the advisory vote regarding the compensation of the Company's NEOs as described herein (Proposal No. 2) are matters considered non-routine under applicable rules. A broker, bank or other nominee cannot vote without instructions on non-routine matters without specific instructions from its account holder, and therefore broker non-votes may exist in connection with Proposal No. 1 and Proposal No. 2.

#### How many votes are needed to approve each item?

The affirmative vote of a plurality of all the votes cast at the Annual Meeting in the election of directors (Proposal No. 1). This means the seven nominees receiving the greatest number of votes will be elected. The affirmative vote of a majority of the votes cast on the matter at the Annual Meeting is required to ratify the appointment of Grant Thornton LLP as the Company's independent registered public accounting firm for the year ending December 31, 2024 (Proposal No. 3).

Generally, the Company's bylaws provide that approval of any matter presented to our stockholders requires the affirmative vote of a majority of the votes cast on the subject matter. Thus, the approval of the compensation of our NEOs as described herein (Proposal No. 2) requires the affirmative vote of a majority of the votes cast at the Annual Meeting on the proposal. This vote, however, is advisory and is not binding on the Company, the Board or its Compensation Committee. Although this vote is advisory and non-binding, the Board and the Compensation Committee will take the results of this vote under advisement when making future decisions regarding the Company's executive compensation.

#### How are abstentions, withhold votes and broker non-votes counted?

Instructions to abstain or withhold and broker non-votes will be counted in determining whether there is a quorum present at the Annual Meeting, but will not be considered votes cast. Accordingly, withhold votes and broker non-votes will have no effect on the election of directors (Proposal No. 1), abstentions and broker non-votes will have no effect on the advisory vote regarding the Company's executive compensation (Proposal No. 2) and abstentions will have no effect on the ratification of the appointment of the Company's independent registered public accounting firm for the year ending December 31, 2024 (Proposal No. 3). As stated above, broker non-votes are not expected to occur in connection with Proposal No. 3.

## Can I change my vote after I have authorized a proxy to vote on my behalf?

You may revoke your proxy and change your vote at any time before your proxy is exercised at the Annual Meeting. You may provide different voting instructions to a proxy on a later date through the internet or by telephone (in which case only your latest internet or telephone proxy submitted prior to the Annual Meeting will be counted), by signing and returning a new proxy card or voting instruction form with a later date, or by attending the Annual Meeting and completing and submitting a ballot online during the meeting by following the instructions provided via e-mail one hour prior to the Annual Meeting. If you are a beneficial owner of shares held in street name, you will need to obtain a legal proxy from your broker, bank or other nominee in order to vote in person during the Annual Meeting. Obtaining a legal proxy may take several days. Your attendance at the Annual Meeting alone, without voting, will not automatically revoke your proxy. You may also specifically request that your prior proxy be revoked by delivering a written notice of revocation prior to the Annual Meeting to the Company at 902 Carnegie Center Boulevard, Suite 520, Princeton, New Jersey 08540, Attention: Corporate Secretary.

## Where can I find the voting results of the Annual Meeting?

The Company may announce preliminary voting results at the Annual Meeting and will disclose final results in a Current Report on Form 8-K filed with the SEC within four business days after the Annual Meeting. If final results are not yet known within that four business-day period, the Company will disclose preliminary voting results in the Form 8-K and file an amendment to the Form 8-K to disclose the final results within four business days after such final results are known.

## Who pays the cost for soliciting proxies by the Board?

The Company will bear the cost of soliciting proxies, including the cost of preparing, printing and mailing the materials in connection with the solicitation of proxies. The Company will reimburse brokerage firms and other custodians, nominees and fiduciaries for reasonable expenses incurred by them in sending the proxy materials to the beneficial owners of the Company's common stock. In addition to solicitations by mail, directors, officers and employees of the Company may, on behalf of the Company, without being additionally compensated, solicit proxies personally and by mail, telephone, facsimile or electronic communication.

## OTHER MATTERS

As of the date of this Proxy Statement, we have not been properly presented with any other business for consideration at the Annual Meeting. If any other matter is properly brought before the Annual Meeting, or any postponement or adjournment thereof, for action by the stockholders, your proxy (unless revoked) will be voted in accordance with the recommendation of the Board, or the discretion of the proxy holders if no recommendation is made.

#### Stockholder Communications with the Board

The Board has adopted a process by which stockholders and other interested parties may communicate directly with the Board, a Board committee, a particular group of directors (e.g., the independent directors) or individual members of the Board. Stockholders and other interested parties who wish to communicate with the Board may do so by sending written communications addressed to the named individual, the committee, the group or the Board as a whole to Essential Properties Realty Trust, Inc., 902 Carnegie Center Boulevard, Suite 520, Princeton, New Jersey 08540, Attention: Corporate Secretary. In general, any communication delivered to the Company for forwarding to the Board, a Board committee, a particular group of directors or specified Board members will be forwarded in accordance with the stockholder's instruction, except that we reserve the right not to forward any commercial, offensive or otherwise inappropriate materials.

## Stockholder Proposals for 2025 Annual Meeting

Stockholders who intend to present proposals at the 2025 Annual Meeting of Stockholders, and who wish to have those proposals included in the Company's proxy statement for the 2025 Annual Meeting, must be certain that those proposals are received at the principal executive offices of the Company at 902 Carnegie Center Boulevard, Suite 520, Princeton, New Jersey 08540; Attention: Corporate Secretary, no later than December 3, 2024. If such proposal is in compliance with all of the requirements of Rule 14a-8 under the Exchange Act, it will be included in the proxy statement for the 2025 Annual Meeting and set forth on the form of proxy issued for such annual meeting of stockholders. It is recommended that any such proposal be sent by certified mail, return receipt requested.

The Company's current bylaws set forth the process by which stockholder proposals that are not submitted for inclusion in the Company's proxy materials pursuant to Rule 14a-8 under the Exchange Act may be brought before an annual meeting. For business to be properly brought before an annual meeting by a stockholder, such proposed business must constitute a proper matter for stockholder action, which includes the nomination of directors, and the stockholder must have given timely notice thereof in writing to the Company and satisfied the other requirements set forth in the Company's bylaws. To be timely, a stockholder's notice must be delivered to the Secretary of the Company at the principal executive offices of the Company, not later than 5:00 p.m., Eastern time, 120 days before and not earlier than 150 days before the first anniversary of the date of the proxy statement being released to the Company's stockholders for the preceding year's annual meeting of stockholders; provided, however, that if an annual meeting of stockholders is called for a date that is not within 30 days before or after the anniversary date of the preceding year's annual meeting, then, in order to be timely, a stockholder's notice must be received by the Company no earlier than the 150th day prior to the date of such annual meeting and no later than 5:00 p.m., Eastern time, on the later of (a) the 120th day prior to the date of such annual meeting, as originally convened, or (b) the tenth day following the day on which public announcement of the date of such meeting is first made. The stockholder notice must comply with the information requirements set forth in the Company's bylaws. To be timely for purposes of the 2025 Annual Meeting of Stockholders (assuming the date of such annual meeting is within 30 days before or after the one-year anniversary of the Annual Meeting to which this Proxy Statement relates), the notice must be received no earlier than November 3, 2024 and no later than 5:00 p.m., Eastern Time, on December 3, 2024.

In addition to satisfying the foregoing requirements under our bylaws, to comply with the universal proxy rules, stockholders who intend to solicit proxies in support of director nominees other than management's nominees for our annual meeting to be held in 2025 must also comply with the additional requirements of Rule 14a-19(b) under the Exchange Act no later than March 13, 2025, including providing a statement that such stockholder intends to solicit the holders of shares representing at least 67% of the voting power of the Company's shares entitled to vote on the election of directors in support of director nominees other than management's nominees. If our 2025 annual meeting is changed by more than 30 calendar days from the first anniversary of our 2024 annual meeting, stockholders must comply with the additional requirements of Rule 14a-19(b) under the Exchange Act no later than the later of 60 calendar days prior to the date of the 2025 annual meeting or the 10th calendar day following the day on which public announcement of the date of the 2025 annual meeting is first made.

### **Annual Report**

We refer you to our Annual Report on Form 10-K, containing financial statements for the year ended December 31, 2023, filed with the SEC. You may access it on our investor relations website at http://investors.essentialproperties.com. We will provide a copy without charge, upon written request to the Corporate Secretary of the Company, at the address listed on the cover page of this Proxy Statement.

## RECONCILIATION OF NON-GAAP FINANCIAL MEASURES

#### Reconciliation of net income to AFFO

(\$000s, except per share data)	Year ended December 31, 2023
Net income	\$ 191,415
Depreciation and amortization of real estate	102,103
Provision for impairment of real estate	3,548
Gain on dispositions of real estate, net	(24,167)
FFO attributable to stockholders and non-controlling interests	272,899
Non-core income <sup>(1)</sup>	(510)
Core FFO attributable to stockholders and non-controlling interests	272,389
Adjustments:	
Straight-line rental revenue, net	(30,375)
Non-cash interest	3,187
Non-cash compensation expense	9,192
Other amortization expense	1,507
Other non-cash charges	(73)
Capitalized interest expense	(2,430)
AFFO attributable to stockholders and members and non-controlling interests	\$ 253,397
AFFO per share on a fully diluted basis	\$ 1.65

<sup>(1)</sup> Includes \$0.1 million loss on debt extinguishment, \$0.9 million of insurance recovery income and \$0.4 million of cash and non-cash separation costs associated with the departures of a junior executive and a Board member during the year ended December 31, 2023.

## Reconciliation of general and administrative expense to Recurring Cash G&A Expense

<u>(\$000s)</u>	Year ended December 31, 2023
General and administrative	\$ 30,678
Non-cash compensation expense	(9,002)
Non-recurring expenses	(439)
Recurring Cash G&A Expense	\$ 21,237

## Reconciliation of net income to Annualized Adjusted EBITDAre

(\$000s)	months ended nber 31, 2023
Net income	\$ 49,271
Depreciation and amortization	27,440
Interest expense	15,760
Interest income	(595)
Income tax expense	 164
EBITDA attributable to stockholders and non-controlling interests	92,040
Provision for impairment of real estate	1,903
Gain on dispositions of real estate, net	(4,847)
EBITDAre attributable to stockholders and non-controlling interests	89,096
Adjustment for current quarter re-leasing, acquisition and disposition activity(1)	4,506
Adjustment to exclude other non-core or non-recurring activity <sup>(2)</sup>	185
Adjustment to exclude termination/prepayment fees and certain percentage rent(3)	 (144)
Adjusted EBITDAre attributable to stockholders and non-controlling interests	\$ 93,643
Annualized Adjusted EBITDAre attributable to stockholders and non-controlling interests	\$ 374,572

<sup>(1)</sup> Adjustment assumes all re-leasing activity, investments in and dispositions of real estate and loan repayments completed during the three months ended December 31, 2023 had occurred on October 1, 2023.

## Reconciliation of total debt to net debt

	Decemb	ber 31,
<u>(\$000s)</u>	2023	2022
Unsecured term loans, net of deferred financing costs	\$1,272,772	\$1,025,492
Revolving credit facility	_	_
Senior unsecured notes	395,846	395,286
Total debt	1,668,618	1,420,778
Deferred financing costs and original issue discount, net	11,382	9,222
Gross debt	1,680,000	1,430,000
Cash and cash equivalents	(39,807)	(62,345)
Restricted cash available for future investment	(9,156)	(9,155)
Net debt	\$1,631,037	\$1,358,500

Annex A-2

<sup>(2)</sup> Adjustment is made to i) exclude non-core income and expense adjustments made in computing Core FFO, ii) exclude changes in our provision for credit losses and iii) eliminate the impact of seasonal fluctuation in certain non-cash compensation expense recorded in the period.

Adjustment excludes lease termination or loan prepayment fees and contingent rent (based on a percentage of the tenant's gross sales at the leased property) where payment is subject to exceeding a sales threshold specified in the lease, if any.



P.O.BOX 8016, CARY, NC 27512-9903

#### YOUR VOTE IS IMPORTANT! PLEASE VOTE BY:

#### INTERNET



Go To: www.proxypush.com/EPRT

- Cast your vote online
- Have your Proxy Card ready
- Follow the simple instructions to record your vote

#### PHONE Call 1-855-673-0639

- · Use any touch-tone telephone
- Have your Proxy Card ready
- Follow the simple recorded instructions



#### MAIL

- Mark, sign and date your Proxy Card
- Fold and return your Proxy Card in the postage-paid envelope provided



You must pre-register by 05/12/2024 to attend the meeting online and/or participate at www.proxydocs.com/EPRT.

## **Essential Properties Realty Trust, Inc.**

## **Annual Meeting of Stockholders**

For stockholders of record as of the close of business on March 22, 2024

DATE: Monday, May 13, 2024 TIME: 10:00 AM, Eastern Time

PLACE: The Annual Meeting will be held live via internet - please visit

www.proxydocs.com/EPRT for more details.

## This proxy is being solicited on behalf of the Board of Directors

The stockholder of Essential Properties Realty Trust, Inc., a Maryland corporation (the "Company"), executing the reverse side of this proxy card hereby appoints Peter M. Mavoides and Mark E. Patten (the "Named Proxies"), and each or either of them, as the true and lawful attorneys of the undersigned, with full power of substitution and revocation in each of them, and each of them, to vote all the shares of capital stock of the Company which the undersigned is entitled to vote at said meeting and any postponement or adjournment thereof upon the matters specified and upon such other matters as may be properly brought before the meeting or any postponement or adjournment thereof. The undersigned further authorizes the named proxies, or either of them, to vote in their discretion on such other matters as may properly come before the meeting or any postponement or adjournment thereof and otherwise to represent the undersigned at the meeting with all powers possessed by the undersigned as if personally present at the meeting or any postponement or adjournment thereof. Revoking any proxy heretofore given, the undersigned acknowledges receipt of the Notice of such Annual Meeting and accompanying Proxy Statement, the terms of each of which are incorporated herein by reference.

THE SHARES REPRESENTED BY THIS PROXY WILL BE VOTED AS DIRECTED OR, IF NO DIRECTION IS GIVEN, THE SHARES WILL BE VOTED IN ACCORDANCE WITH THE BOARD OF DIRECTORS' RECOMMENDATION. This proxy, when properly executed, will be exercised in the manner directed herein.

You are encouraged to specify your choice by marking the appropriate box (SEE REVERSE SIDE) but you need not mark any box if you wish to vote in accordance with the Board of Directors' recommendation. The Named Proxies cannot vote your shares unless you sign (on the reverse side) and return this card or otherwise authorize a proxy to vote your shares.

## **Essential Properties Realty Trust, Inc.**

## Annual Meeting of Stockholders

Please make your marks like this: X

Signature (and Title if applicable)

THE BOARD OF DIRECTORS RECOMMENDS A VOTE: FOR EACH OF THE NOMINEES LISTED BELOW AND FOR ON PROPOSALS 2 AND 3  $\,$ 

1.	PROPOSALS  To elect seven (7) individuals to the Company's Board of Directors, each to serve		YOUR VOTE		BOARD OF DIRECTORS RECOMMENDS
	until the 2025 Annual Meeting of Stockholders and until their respective successors are duly elected and qualify:  1.01 Joyce DeLucca	FOR	WITHHOLD		FOR
	1.02 Scott A. Estes				FOR
	1.03 Peter M. Mavoides				FOR
	1.04 Lawrence J. Minich				FOR
	1.05 Heather L. Neary				FOR
	1.06 Stephen D. Sautel				FOR
	1.07 Janaki Sivanesan				FOR
2.	To approve, on an advisory basis, the compensation of the Company's named executive officers, as more particularly described in the Proxy Statement; and	FOR	AGAINST	ABSTAIN	FOR
3.	To ratify the appointment of Grant Thornton LLP as the Company's independent registered public accounting firm for the year ending December 31, 2024.				rok
	Authorized Signatures - Must be completed for your instructions to be executed. Please sign exactly as your name(s) appears on your account. If held in joint tenancy, all pers administrators, etc., should include title and authority. Corporations should provide full name of officer signing the Proxy.				zed

Date

Signature (if held jointly)

Date